





Is Your Data Safe?

The 2016 Financial Adviser Cybersecurity Assessment

# Table of Contents

Welcome	3
Executive Summary	4
Introduction and Methodology	6
Preparation and Readiness	8
- Client Awareness and Concern	11
- Investing in Cybersecurity	12
Execution: Policies and Procedures	14
- Governance and Risk Assessment	15
- Access Rights and Controls	19
- Data Loss Prevention	23
- Vendor Management	26
- Incident Response	29
- Training	33
Appendix 1 – Participant Profile	36
Appendix 2 – Detailed Results by Segment	40

In today's fast-paced digital world, data security is paramount—especially in the financial services arena where there are many questions to consider. Have financial advisers taken the necessary steps to safeguard their business and client data? What have they done to prepare for the risks associated with cyberattacks and what are the key gaps in practices today relating to cybersecurity?

These and other issues are the focus of Is Your Data Safe? The 2016 Financial Adviser Cybersecurity Assessment, the latest research from the FPA Research and Practice Institute™, sponsored by TD Ameritrade Institutional.

This report aims to help you understand what precautions your peers are taking against cyberattacks and where they are falling short. The report is purely quantitative, to give you the metrics you need to see how you and your business stack up compared to your peers. Additionally, this fall, we will introduce a series of whitepapers that will further dig into the data and offer actionable next steps that you can apply to your business. The whitepapers will answer the following questions:

- How are advisers communicating with clients regarding cybersecurity?
- How are advisers training their teams on issues related to cybersecurity?
- What tools and technology are advisers using to protect their businesses—and what does it cost?

Enjoy the Is Your Data Safe? The 2016 Financial Adviser Cybersecurity Assessment and stay tuned for more practice management content coming soon.

LAUREN M. SCHADLE, CAE

CEO/Executive Director

Financial Planning Association

TOM NALLY

President

TD Ameritrade Institutional

FPA, Absolute Engagement, and TD Ameritrade, Inc. are separate, unaffiliated companies and are not responsible for each other's products and services.



# **Executive Summary**

The issue of cybersecurity is as complex as it is important. While a majority of advisers agree that protecting their firms and their clients is a key priority, many don't feel completely prepared.

This new research from the FPA Research and Practice Institute™, sponsored by TD Ameritrade Institutional, gets below the surface of this critical issue to examine both perception and action. Advisers shared in-depth information on exactly how they are preparing their firms, where there are gaps, how they are training their teams, how they are communicating with clients and the tools they are using to take action.

This initial quantitative report provides an in-depth examination of where advisers are today and will be followed by a series of whitepapers that provide actionable takeaways.

Among the key findings of this initial analysis is the following:

### Perception and Readiness

- Cybersecurity continues to be an important priority
  - · 81 percent of respondents indicate this is a high or very high priority
- While overall respondents believe they understand the issues associated with cybersecurity, many see room for improvement
  - · 44 percent of respondents 'completely agree' that they fully understand the issues and risks associated by cybersecurity. That drops to 36 percent when they reflect on their team's understanding.
- The understanding of the specific requirements as set forth by OCIE (Securities and Exchange Commission's Office of Compliance Inspections and Examinations) is relatively low.
  - · 26 percent of respondents say they 'completely agree' that they are aware of all of the requirements.
  - · Respondents acknowledge that there is still work to be done
- Lower awareness is impacting confidence
  - 29 percent of respondents say they 'completely agree' that they are fully prepared to manage and mitigate the risks associated with cybersecurity.
- Only 18 percent of respondents are 'very confident' they would pass an OCIE examination today.

#### Execution

The study asked respondents about the extent to which they had formally documented policies and procedures related to the six key cybersecurity areas.

- Respondents consider governance/risk assessment, vendor management and data loss prevention the most challenging elements of creating an overall cybersecurity plan.
- > The proportion of firms with documented plans and procedures in place ranged depending on the specific element of cybersecurity. Below are the percentages of respondents who indicated the firm had documented policies and procedures in place for each of the following:

- Governa	ance and Risk Assessment	<b>57</b> %
- Access	Rights and Controls	<b>59</b> %
- Data Lo	oss Prevention	58%
- Vendor	Management	43%
- Incident	t Response	43%
- Training		<b>51</b> %

The report goes deeper into each element to highlight gaps within each area and plans to close those gaps.

# Introduction and Methodology

Tackling a subject as broad as 'trends in practice management' is no small challenge. According to the 2016 TD Ameritrade Institutional RIA Sentiment Survey, cybersecurity is the number one priority for RIAs. The issue is front and center in the media, at conferences and in hallway discussions among advisers.

Like you, other advisers recognize the critical importance of ensuring that company and client data is secure, but it's a complex issue that will only continue to grow in complexity. There are many factors that must be considered when protecting your firm and clients from cyberattacks; having the right policies and procedures in place is just the beginning.

This new research from the FPA Research and Practice Institute™, sponsored by TD Ameritrade Institutional, gets below the surface of this critical issue to examine both perception and action. Advisers shared in-depth information on exactly how they are preparing their firms, where there are gaps, how they are training their teams, how they are communicating with clients and the tools they are using to take action.

### This Report:

This initial report focuses on the data. On the following pages, you will find both high-level perceptions and an in-depth assessment of where the industry sits across key components of cybersecurity, including:

- Governance and Risk Assessment
- Access Rights and Controls
- Data Loss Prevention
- Vendor Management
- Incident Response
- Training

In the first section, you'll find a summary of all responses. More importantly, Appendix 2 includes a detailed presentation of the same questions, providing the full breakdown of responses and across key respondent segments including: role, assets under management, gross revenue and team size. This report is designed to provide the facts, but without interpretation. An upcoming series of whitepapers will offer insights, interpretation and actionable takeaways.

## The Whitepapers:

FPA, with TD Ameritrade Institutional, will release a series of whitepapers in the fall of 2016 that will focus on specific issues relating to cybersecurity and will include actionable takeaways. They will answer three key questions:

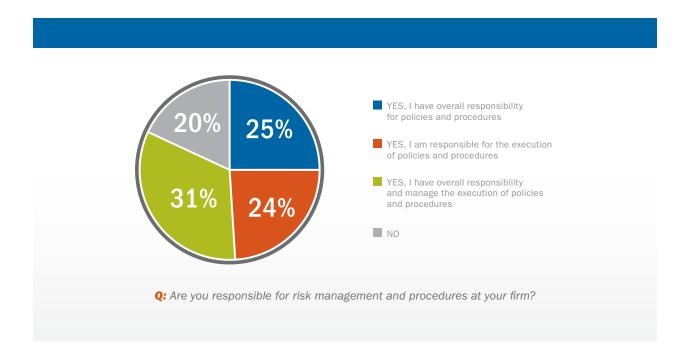
- 1. Whitepaper #1: How are advisers communicating with clients regarding cybersecurity?
- 2. Whitepaper #2: How are advisers training their teams on issues related to cybersecurity?
- 3. Whitepaper #3: What tools and technology are advisers using to protect their businesses—and what does it cost?

### Methodology

This report incorporates feedback from 1,015 respondents from across the country, including FPA members and non-members as well as advisers who custody with TD Ameritrade Institutional. The majority of respondents are RIAs. For a full participant profile, please see Appendix 1.

Participants responded to an online survey conducted in June-July 2016, taking approximately 15 minutes to complete. The study's overall margin of error is  $\pm$  3.07percent.

Respondents included those who had overall responsibility for policies and procedures, those who had executional responsibility and those who had both. The breakdown is below and the in-depth questions relating to the specifics of what is being done was asked of the 55 percent of advisers who had a role in execution.

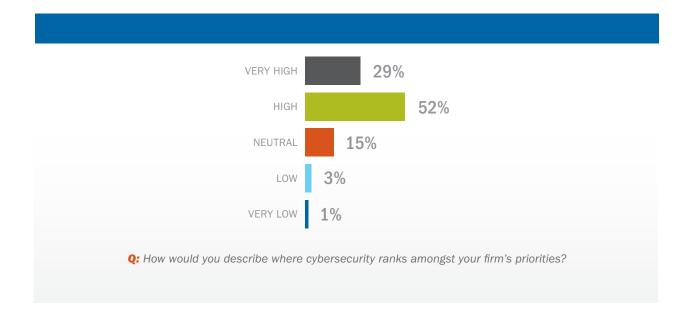


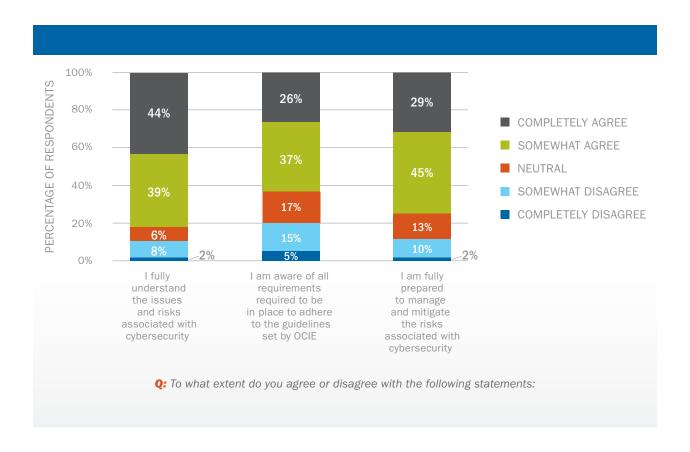


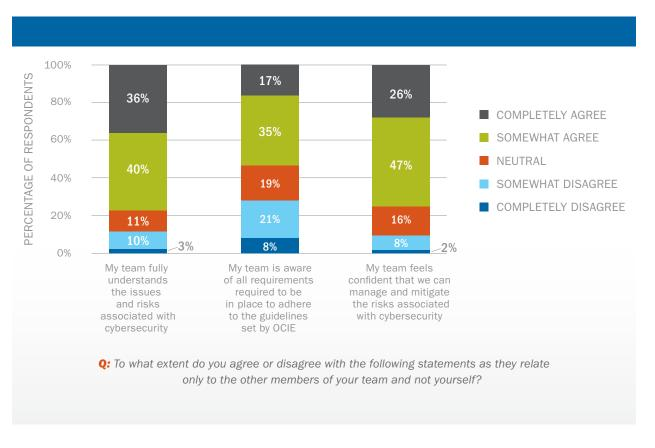
# Perception and Readiness

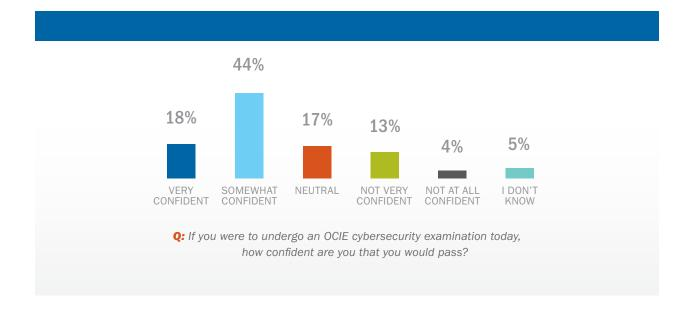
We know that advisers consider cybersecurity a critical issue for their firms with 81 percent rating this issue as high or very high among their priorities.

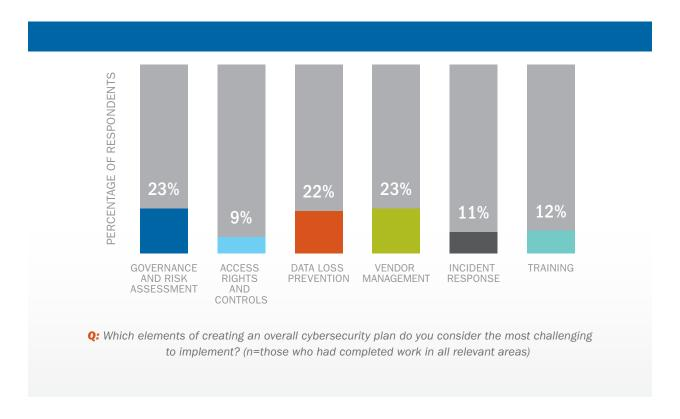
Despite being a high priority, not all advisers believe they are yet fully prepared to mitigate the risks as outlined by the Office of Compliance Inspections and Examinations (OCIE). This is a considerably bigger issue among team members who are not directly responsible for execution and, as a result, overall confidence in passing an OCIE exam is relatively low.





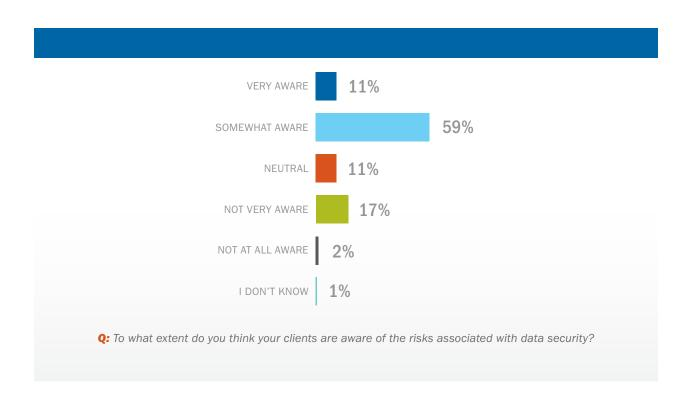


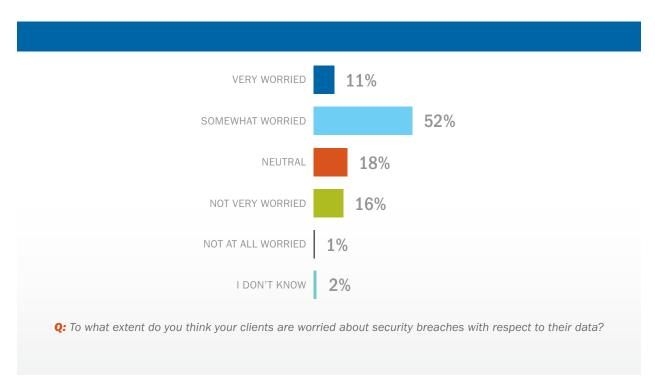




### Client Awareness and Concern

According to advisers, they believe their clients are only somewhat aware of the risks associated with data security. This perceived lack of awareness likely contributes to the perception that clients are not particularly worried about the issue.

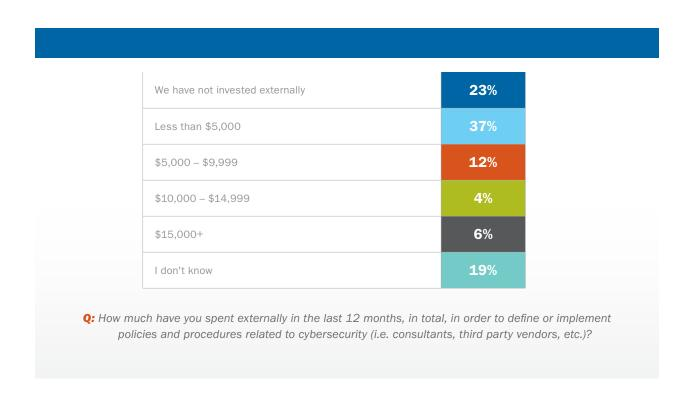






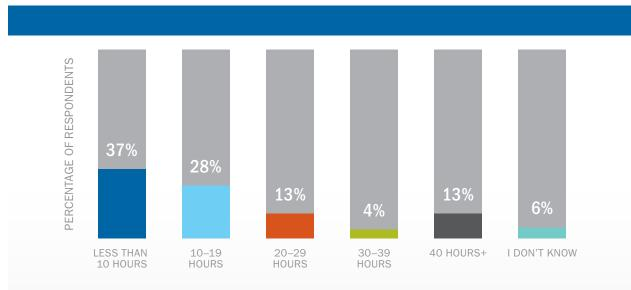
## Investing in Cybersecurity

There is a significant range in the dollars and time invested in cybersecurity, which relates both to firm size and the extent to which the issue is a priority.



We have not invested internally	<b>21</b> %
Less than \$5,000	44%
\$5,000 – \$9,999	8%
\$10,000 - \$14,999	3%
\$15,000+	5%
I don't know	19%

Q: How much have you invested in internal resources in the last 12 months, in total, in order to define or implement policies and procedures related to cybersecurity (i.e. new hires, education, etc.)?



Q: In the last year, how much time have you personally invested in understanding or managing the implementation of policies and procedures related to cybersecurity?



## **Execution: Policies and Procedures**

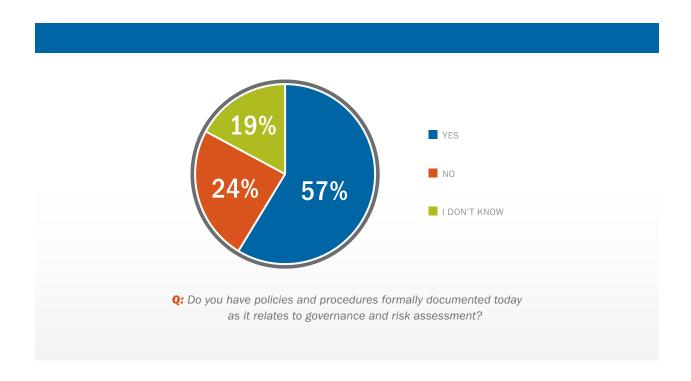
On the following pages, we go deeper on each of the six key areas associated with cybersecurity.

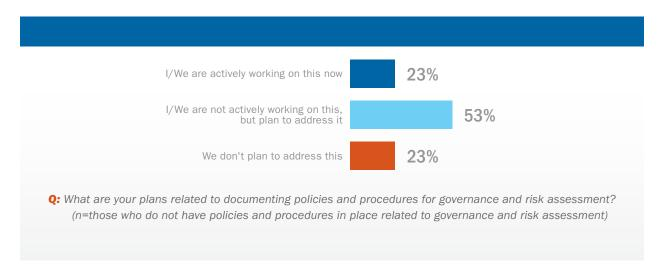
- Governance and Risk Assessment
- Access Rights and Controls
- Data Loss Prevention
- Vendor Management
- Incident Response
- Training

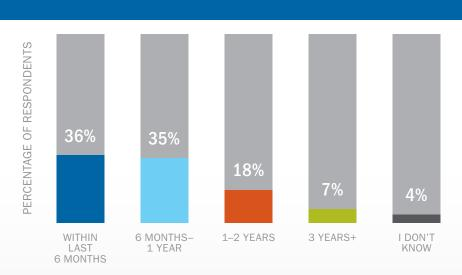
These questions were only asked of the 55 percent of respondents who had executional responsibility for the development or implementation of policies and procedures.

### Governance and Risk Assessment

Nearly 60 percent of respondents indicated they had formally documented policies and procedures related to governance and risk assessment. Respondents were asked detailed questions on exactly how they are preparing across a range of issues associated with this overall category.



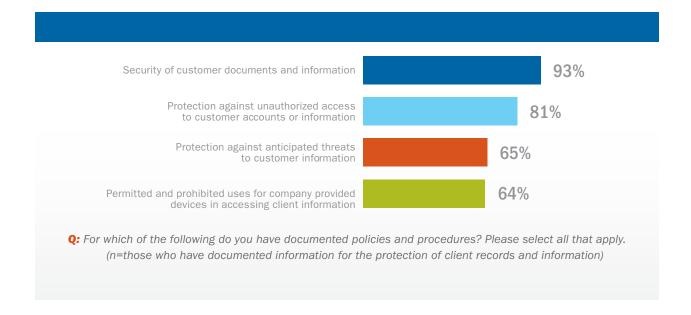


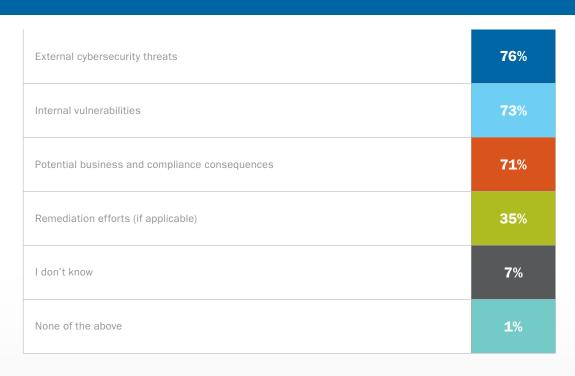


Q: When was the bulk of that work completed? (n=those who have policies and procedures in place related to governance and risk assessment)

Protection of client records and information	85%
Periodic risk assessments	64%
Firm's organizational structure (specifically positions responsible for cybersecurity-related matters)	59%
Chief Information Security Officer (or equivalent) or other employees responsible for cybersecurity matters	48%
Vulnerability scans and any remediation efforts	37%
Patch management practices (e.g., prompt installation and documentation of critical patches)	34%
Penetration testing (conducted by or on behalf of the firm) including remediation efforts	21%
I don't know	8%
None of the above	<b>1</b> %

**Q:** For which of the following do you have formally documented information, policies or procedures? (n=those who have policies and procedures in place related to governance and risk assessment)





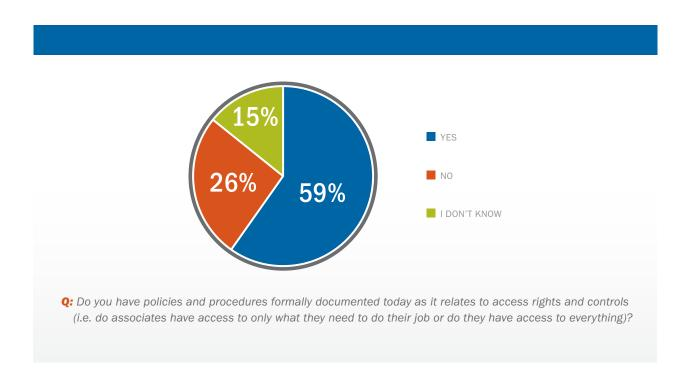
Q: Which of the following are included in your information regarding periodic risk assessments? (n= those who have documented information for periodic risk assessments).

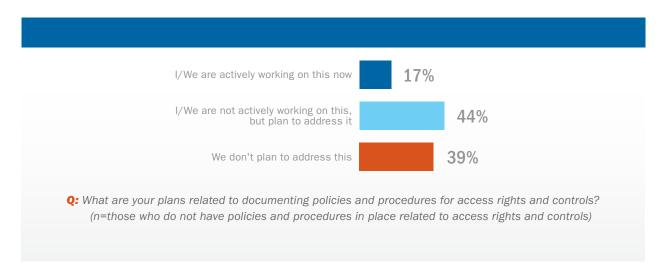
	WORKING ON THIS NOW	NOT WORKING ON THIS BUT PLAN TO ADDRESS IT	WE DON'T PLAN TO ADDRESS THIS
Protection of client records and information	<b>71</b> %	18%	12%
Patch management practices	27%	49%	24%
Chief Information Security Officer or other employees responsible for cybersecurity matters	41%	33%	26%
Firm's organizational structure	39%	32%	29%
Periodic risk assessments	38%	40%	22%
Penetration testing including remediation efforts	25%	46%	29%
Vulnerability scans and any remediation efforts	33%	46%	22%

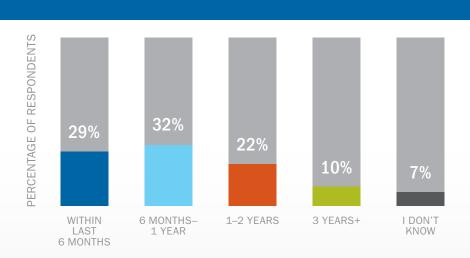
**Q:** What are your plans related to documenting policies and procedures for each of the following? (n=those who indicated they did not have policies and procedures in place for these items)

### Access Rights and Controls

Nearly 60 percent of respondents indicated they had formally documented policies and procedures related to access rights and controls. Respondents were asked detailed questions on exactly how they are preparing across a range of issues associated with this overall category.



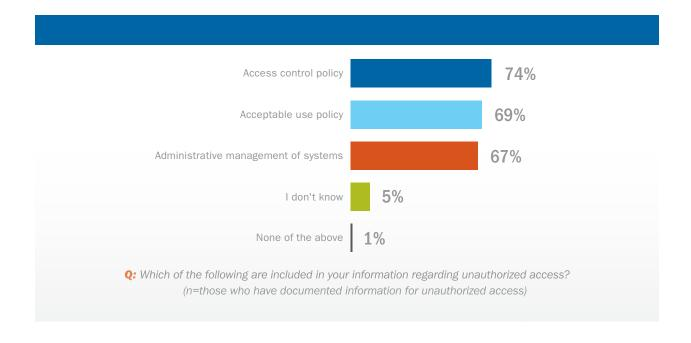




**Q:** When was the bulk of that work completed? (n=those who have policies and procedures in place related to access rights and controls)

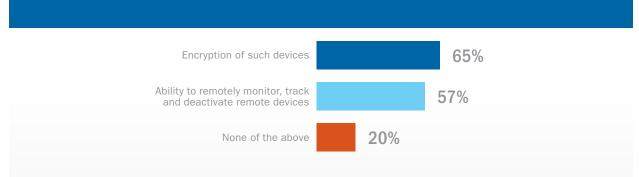
Verification of the authenticity of customer requests to transfer funds	67%
Employee access rights and controls	63%
A corporate information security policy	56%
System applications and related login security protocols	53%
Devices used to access the firm's system externally	50%
Encryption of devices used to access systems, including ability to remotely monitor, track and deactivate devices	45%
Prevention/identification of unauthorized parties gaining access to network, resources or devices	42%
Reviews of employee access rights/restrictions regarding job-specific resources within the network	42%
Log-in attempts, log-in failures, lockouts and unlocks or resets for perimeter-facing systems	41%
Customer complaints received by the firm related to customer access	41%
Internal audits conducted by the firm regarding access rights and controls	33%
System notifications to users (employees and customers) of appropriate usage obligations when logging into the firm's system (e.g., log-on banners, warning messages or acceptable use notifications)	27%
Instances of anyone receiving access to firm data/systems without authorization	26%
I don't know	11%
None of the above	2%

**Q:** For which of the following do you have formally documented information, policies or procedures? (n=those who have policies and procedures in place related to access rights and controls.)



Updating or terminating access rights based on personnel or system changes	<b>57</b> %
Former employees' date their access to the firm's systems was terminated	50%
Former employees' last date of employment	49%
Employee access rights, including the employee's role or group membership	44%
Changes to access rights	40%
Manager approvals for those changes	37%
Any management approval required for changes to access rights or controls	35%
Evidence of tracking of employee access rights	<b>27</b> %
Date access for reassigned employees was modified	<b>21</b> %
Date of reassignment of current employees to a new group or function	20%
I don't know	14%
None of the above	9%

Q: Which of the following are included in your corporate information security policy? (n=those who have a corporate information security policy)



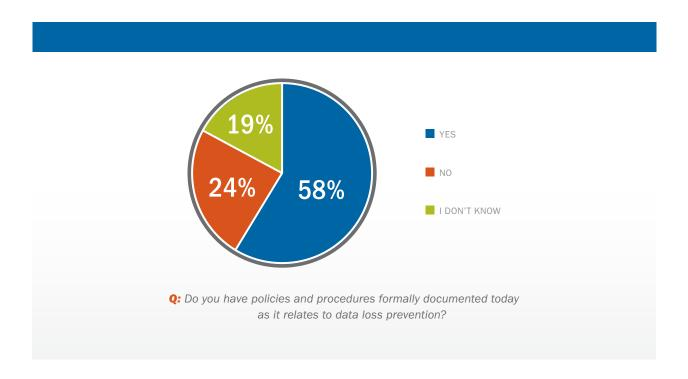
Q: Do your firm policies regarding devices used to access the firm's system externally include information on the following? (n=those who have policies regarding devices used to access the firm's system externally)

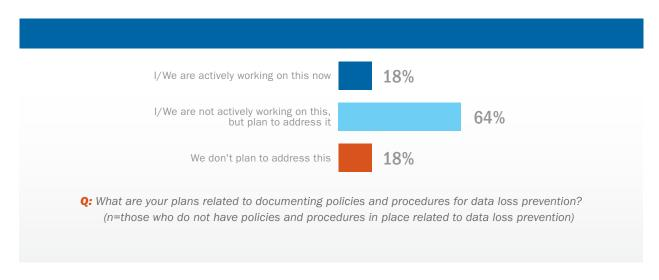
	WORKING ON THIS NOW	NOT WORKING ON THIS BUT PLAN TO ADDRESS IT	WE DON'T PLAN TO ADDRESS THIS
Prevention/identification of unauthorized parties gaining access to network, resources or devices	37%	46%	<b>17</b> %
A corporate information security policy	39%	41%	20%
Employee access rights and controls	32%	<b>41</b> %	27%
System applications and related login security protocols	39%	36%	25%
Log-in attempts, log-in failures, lockouts and unlocks or resets for perimeter-facing systems	26%	43%	31%
Instances of anyone receiving access to firm data/systems without authorization	34%	46%	20%
System notifications to users (employees and customers) of appropriate usage obligations when logging into the firm's system	23%	44%	33%
Devices used to access the firm's system externally	33%	41%	26%
Encryption of devices used to access systems, including ability to remotely monitor, track and deactivate devices	33%	45%	22%
Customer complaints received by the firm related to customer access	25%	40%	35%
Verification of the authenticity of customer requests to transfer funds	56%	22%	22%
Reviews of employee access rights/restrictions regarding job-specific resources within the network	33%	40%	27%
Internal audits conducted by the firm regarding access rights and controls	27%	47%	25%

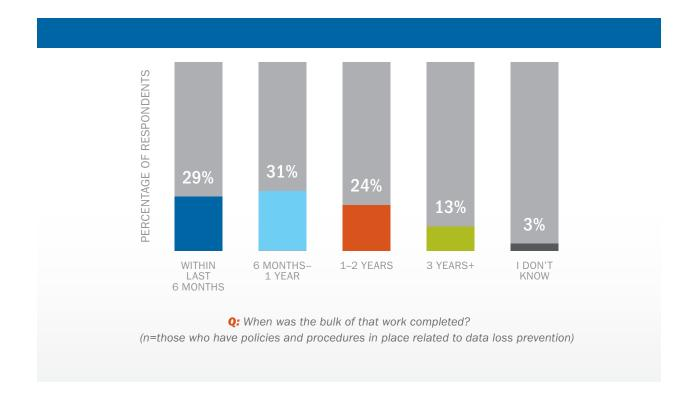
Q: What are your plans related to documenting policies and procedures for each of the following? (n=those who indicated they did not have policies and procedures in place for these items)

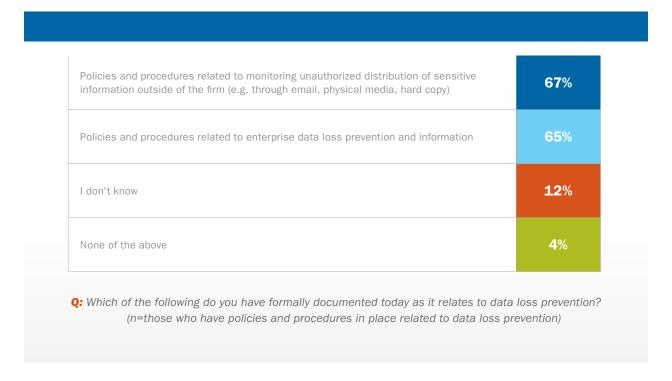
#### **Data Loss Prevention**

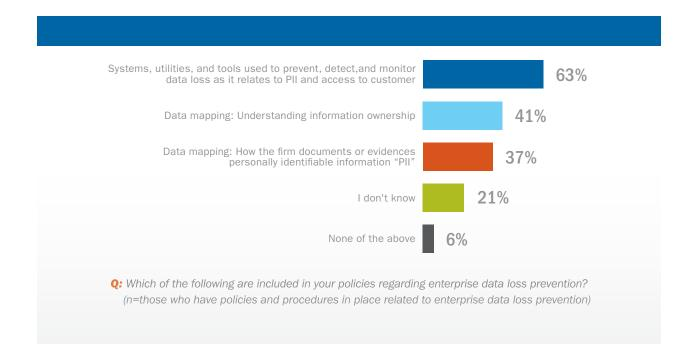
Nearly 60 percent of respondents indicated they had formally documented policies and procedures related to data loss prevention. Respondents were asked detailed questions on exactly how they are preparing across a range of issues associated with this overall category.

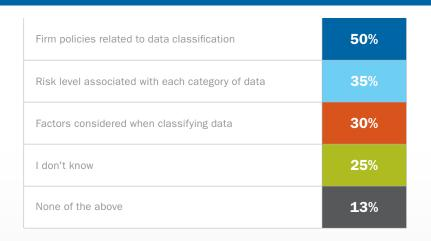












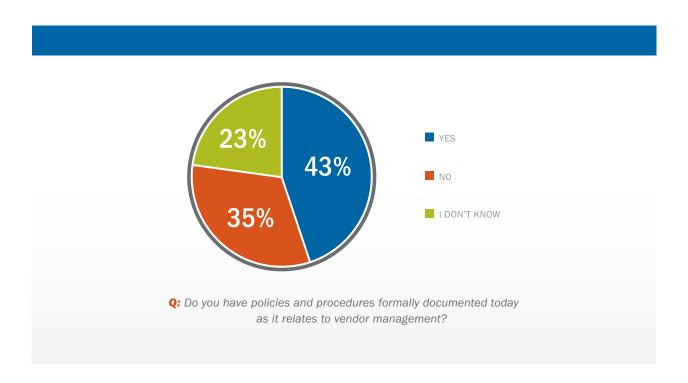
Q: Which of the following do you have in place related to enterprise data loss prevention? Please select all that apply. (n=those who have policies and procedures in place related to enterprise data loss prevention)

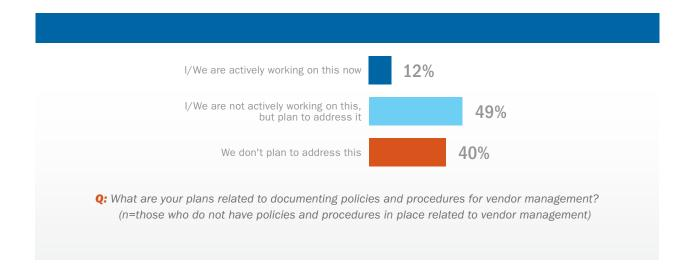
	WORKING ON THIS NOW	NOT WORKING ON THIS BUT PLAN TO ADDRESS IT	WE DON'T PLAN TO ADDRESS THIS
Policies and procedures related to enterprise data loss prevention and information	15%	65%	20%
Policies and procedures related to monitoring unauthorized distribution of sensitive information outside of the firm	27%	58%	<b>15</b> %

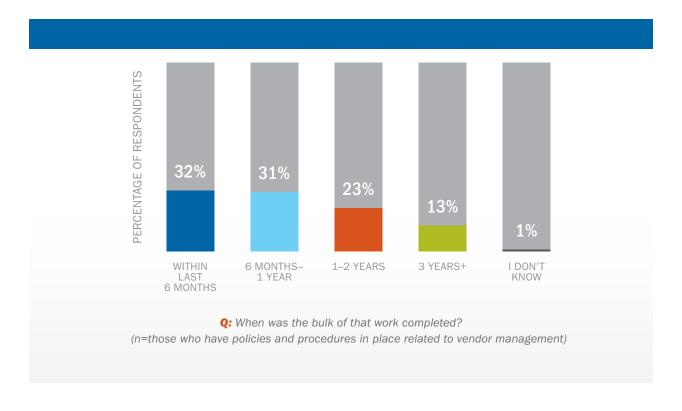
**Q:** What are your plans related to documenting policies and procedures for each of the following? (n=those who indicated they did not have policies and procedures in place for these items)

## Vendor Management

Fewer than half of respondents indicated they had formally documented policies and procedures related to vendor management. Respondents were asked detailed questions on exactly how they are preparing across a range of issues associated with this overall category.

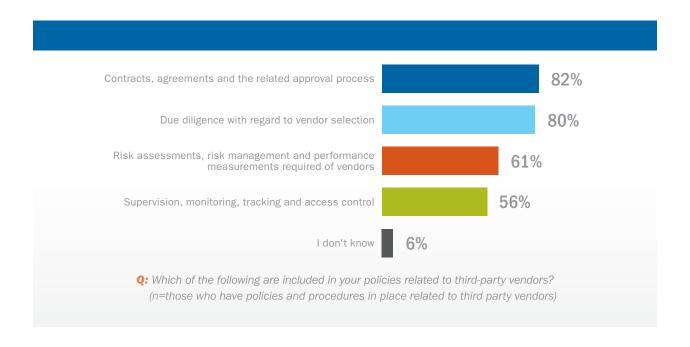






Vendors with access to the firm's network or data	<b>70</b> %
Third-party vendors	68%
Third-party vendors that facilitate the mitigation of cybersecurity risks	46%
Sample documents or notices required of third-party vendors	39%
Contingency plans for vendors	35%
I don't know	<b>4</b> %
None of the above	3%

Q: Which of the following do you have formally documented information, policies or procedures? (n=those who have policies and procedures in place related to vendor management)

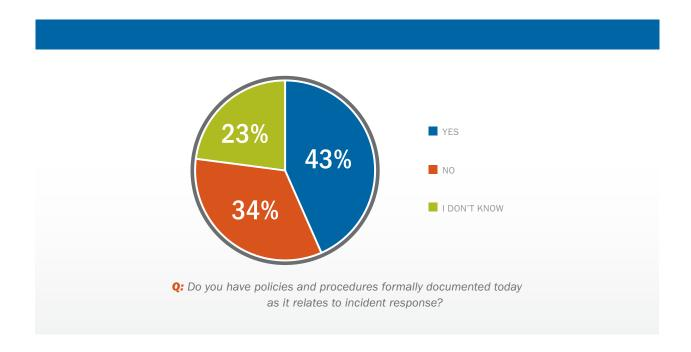


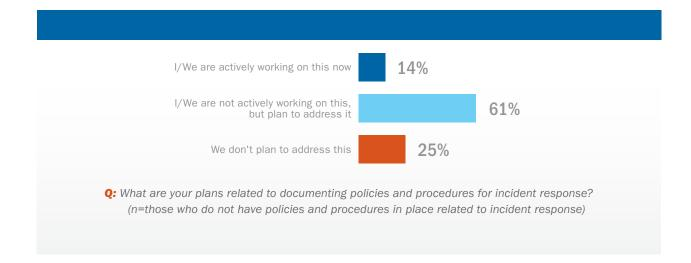
	WORKING ON THIS NOW	NOT WORKING ON THIS BUT PLAN TO ADDRESS IT	WE DON'T PLAN TO ADDRESS THIS
Third-party vendors	33%	47%	21%
Vendors with access to the firm's network or data	29%	32%	39%
Third-party vendors that facilitate the mitigation of cybersecurity risks	34%	38%	28%
Contingency plans for vendors	25%	45%	30%
Sample documents or notices required of third-party vendors	26%	44%	30%

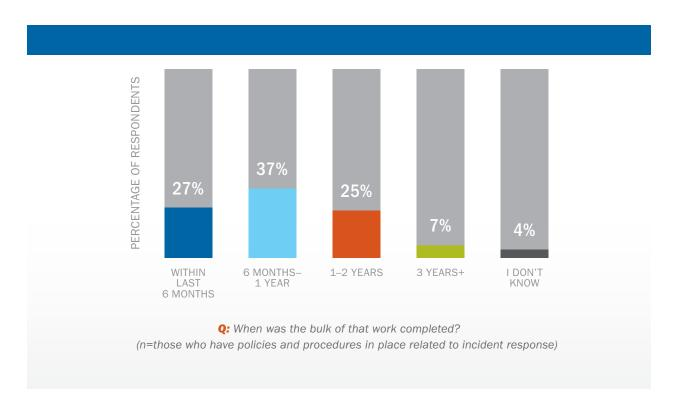
Q: What are your plans related to documenting policies and procedures for each of the following? (n=those who indicated they did not have policies and procedures in place for these items)

## Incident Response

Fewer than half of respondents indicated they had formally documented policies and procedures related to incident response. Respondents were asked detailed questions on exactly how they are preparing across a range of issues associated with this overall category.

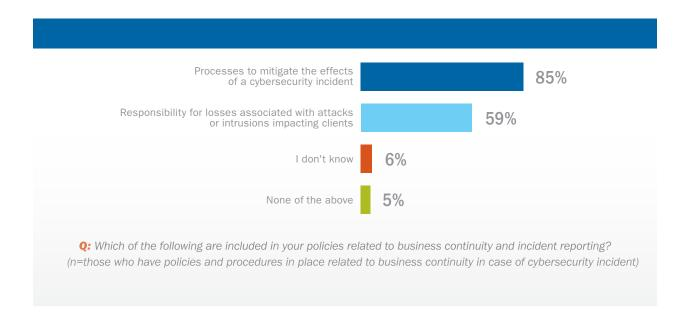






Business continuity plan in case of cybersecurity incident	75%
Incidents of unauthorized internal or external distributions of PII	36%
Actual customer losses associated with cyber incidents	36%
Process to test incident response plan	29%
System-generated alerts related to data loss of sensitive/confidential information	28%
Successful unauthorized internal or external incidents related to access	28%
I don't know	11%
None of the above	4%

Q: Which of the following do you have formally documented today as it relates to incident response? (n=those who have policies and procedures in place related to incident response)



Whether the firm had cybersecurity insurance coverage, including the types of incidents the insurance covered	63%
Whether any insurance claims related to cyber events were filed	47%
Amount of cyber-related losses recovered pursuant to the firm's cybersecurity insurance coverage	47%
Amount of customer losses reimbursed by the firm	39%
I don't know	19%
None of the above	10%

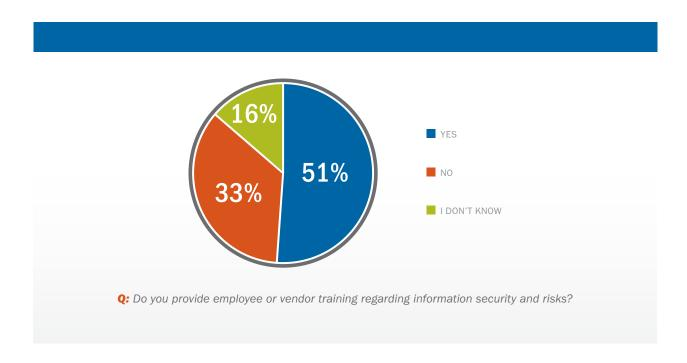
Q: Which of the following do you have in place related to customer losses associated with cyber incidents? (n=those who have policies and procedures in place related to customer losses)

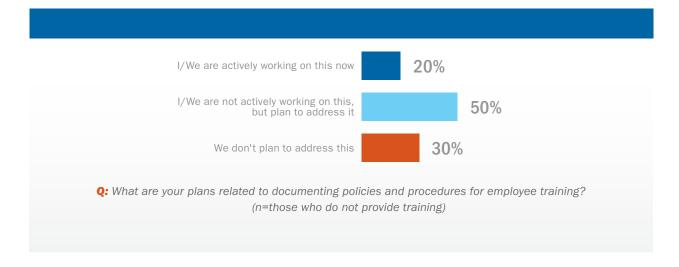
	WORKING ON THIS NOW	NOT WORKING ON THIS BUT PLAN TO ADDRESS IT	WE DON'T PLAN TO ADDRESS THIS
Business continuity plan in case of cybersecurity incident	40%	60%	0%
Process to test incident response plan	22%	52%	26%
System-generated alerts related to data loss of sensitive/confidential information	19%	47%	34%
Incidents of unauthorized internal or external distributions of PII	30%	49%	21%
Successful unauthorized internal or external incidents related to access	29%	54%	17%
Actual customer losses associated with cyber incidents	25%	53%	22%

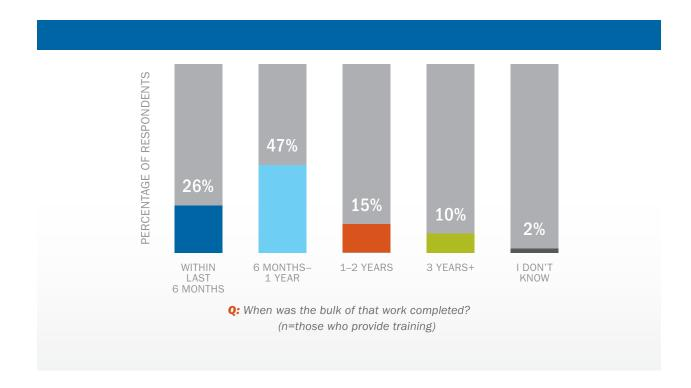
Q: What are your plans related to documenting policies and procedures for each of the following? n=those who indicated they did not have policies and procedures in place for these items)

## **Training**

About half of respondents indicated they had formally documented policies and procedures related to employee and vendor training. Respondents (who have teams) were asked detailed questions on exactly how they are preparing across a range of issues associated with this overall category.







Training provided to your team regarding information security and risks	79%
Training provided to third-party vendors or business partners related to information security	13%
I don't know	12%
None of the above	6%

	WORKING ON THIS NOW	NOT WORKING ON THIS BUT PLAN TO ADDRESS IT	WE DON'T PLAN TO ADDRESS THIS
Training provided to your team regarding information security and risks	21%	64%	14%
Training provided to third-party vendors or business partners related to information security.	10%	36%	55%

**Q:** What are your plans related to documenting policies and procedures for each of the following? n=those who indicated they did not have policies and procedures in place for these items)

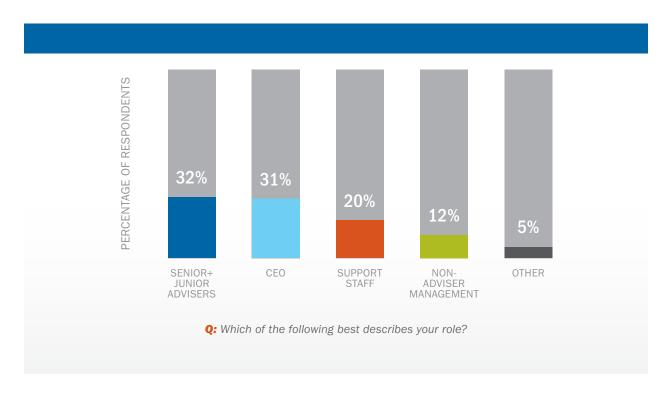
### **Next Steps**

This report focused on the specifics of perception, readiness and execution sharing only the quantitative results. Firms can use this information to assess if they are fully prepared and to compare themselves to their peers.

Going forward, we'll focus on what advisers can do to take meaningful action. Watch for the three upcoming whitepapers that examine client communication, team training and technology best practices

# Appendix 1 – Participant Profile

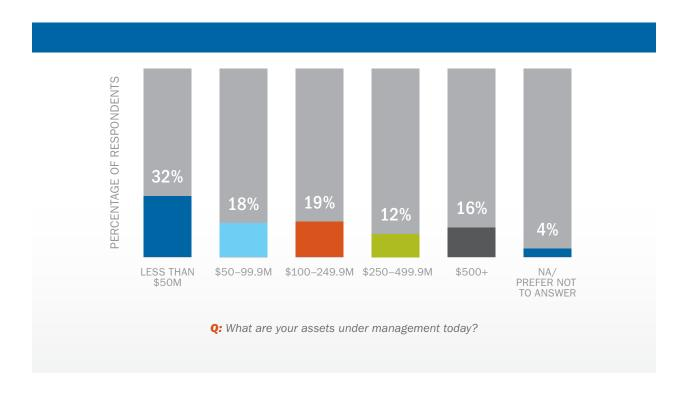
The following is an overview of the 1,015 participants in this study.

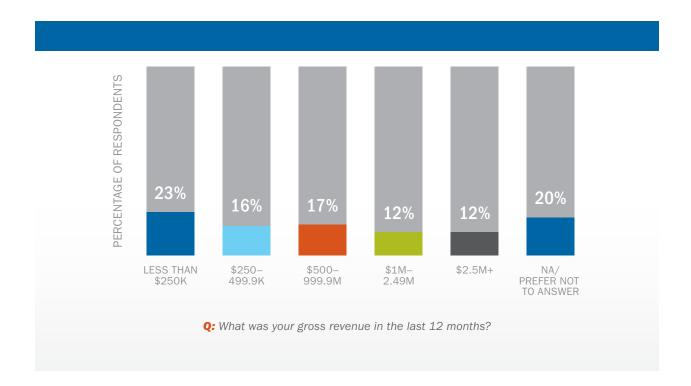


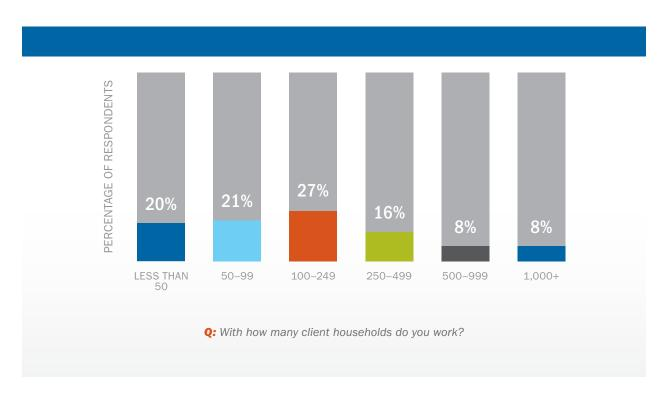


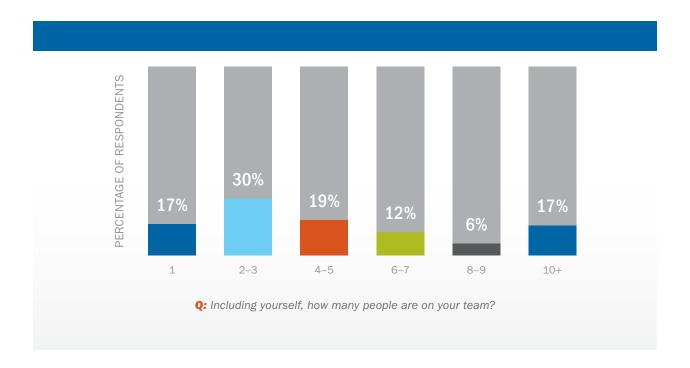
Independent RIA	80%
Hybrid RIA/broker-dealer	9%
National, regional or independent broker-dealer	3%
Other	<b>2</b> %
CPA	1%
Insurance brokerage/agency	1%
National or regional wirehouse	1%
Non-registered fee-only planner	1%
None of the above	<b>1</b> %

**Q:** Which of the following best describes your business model/firm? Please select one.









## Appendix 2 — Detailed Results by Segment

								PERCEPT	ON AND F	READINES	S								
			RC	DLE			ASSETS	UNDER MAN	AGEMENT			GROSS REVE	NUE (IN LAST	12 MONTHS	)	N	UMBER OF T	EAM MEMBE	RS
	ALL RESPONDENTS	CEO	ADVISER	NON- ADVISER MANAGE- MENT	SUPPORT STAFF	LESS THAN \$50M	\$50M- \$99.9M	\$100M- \$249.9M	\$250M- \$499.9M	\$500M+	LESS THAN \$250K	\$250K- \$499.9K	\$500K- \$999.9K	\$1M- \$2.49M	\$2.5M+	1	2-3	4-7	8+
How would you describe	where cybers	curity ranks	amongst you	r firm's prioriti	es?														
Very high	29%	28%	25%	39%	35%	27%	27%	23%	34%	40%	26%	32%	26%	25%	27%	24%	30%	27%	37%
High	52%	52%	54%	50%	48%	51%	51%	61%	56%	46%	49%	50%	54%	64%	62%	49%	52%	55%	50%
Neutral	15%	16%	15%	10%	14%	17%	19%	13%	9%	11%	18%	15%	19%	11%	9%	18%	15%	16%	11%
Low	3%	3%	5%	1%	3%	4%	3%	3%	1%	3%	5%	2%	2%	0%	3%	5%	4%	2%	2%
Very low	1%	1%	1%	0%	0%	2%	1%	0%	0%	0%	2%	1%	0%	0%	0%	4%	0%	0%	0%
o what extent would yo	u agree or disa	agree with th	e following sta	atements?															
fully understand the iss	sues and risks	associated v	with cybersecu	ırity.															
Completely agree	44%	36%	40%	54%	56%	38%	38%	39%	56%	62%	39%	36%	40%	41%	55%	37%	42%	42%	56%
Somewhat agree	39%	42%	41%	38%	34%	40%	43%	46%	40%	28%	38%	47%	41%	49%	33%	37%	41%	42%	35%
Neutral	6%	8%	7%	4%	7%	9%	6%	5%	2%	5%	10%	5%	8%	4%	3%	12%	6%	5%	5%
Somewhat disagree	8%	12%	10%	4%	2%	10%	11%	9%	3%	5%	9%	11%	11%	4%	9%	11%	9%	9%	3%
Completely disagree	2%	3%	2%	0%	1%	2%	2%	1%	0%	0%	3%	1%	1%	2%	0%	2%	2%	2%	.5%
am aware of all require	ments required	to be in pla	ce to adhere t	o the guideline	es set by the	Office of Comp	liance Inspe	ctions and Ex	aminations.										
Completely agree	26%	16%	24%	45%	35%	19%	14%	29%	33%	46%	18%	18%	24%	26%	31%	20%	22%	26%	37%
Somewhat agree	37%	32%	36%	41%	42%	32%	39%	38%	47%	35%	30%	37%	38%	41%	48%	27%	36%	40%	40%
Neutral	17%	20%	19%	8%	14%	19%	21%	18%	10%	12%	19%	19%	20%	19%	10%	20%	17%	18%	13%
Somewhat disagree	15%	24%	16%	5%	7%	22%	20%	12%	8%	4%	23%	19%	15%	12%	8%	23%	18%	13%	8%
Completely disagree	5%	9%	5%	1%	2%	8%	6%	3%	2%	3%	10%	6%	3%	3%	3%	10%	7%	3%	2%
am fully prepared to ma	anage and miti	gate the risk	s associated v	with cybersec	urity.									ļ					
Completely agree	29%	23%	26%	39%	40%	27%	23%	25%	36%	44%	26%	26%	26%	22%	38%	26%	29%	27%	36%
Somewhat agree	45%	46%	46%	49%	41%	43%	43%	53%	47%	41%	40%	48%	44%	58%	50%	38%	42%	50%	48%
Neutral	13%	14%	13%	9%	13%	14%	14%	12%	11%	11%	14%	13%	15%	12%	8%	15%	15%	11%	11%
Somewhat disagree	10%	15%	12%	3%	4%	13%	17%	8%	5%	3%	15%	11%	14%	6%	3%	18%	10%	10%	4%
Completely disagree	2%	3%	3%	1%	1%	4%	3%	1%	0%	1%	5%	3%	0%	2%	1%	4%	3%	2%	1%
o what extent would yo	u agree or disa	agree with th	e following sta	atements?															
My team is aware of all i	requirements r	equired to be	e in place to a	dhere to the g	uidelines set	by the Office o	f Compliance	Inspections	and Examinati	ions.									
Completely agree	17%	11%	13%	23%	25%	16%	13%	17%	13%	27%	16%	14%	13%	16%	17%	0%	16%	15%	22%
Somewhat agree	35%	34%	37%	38%	37%	32%	35%	37%	41%	37%	33%	33%	31%	35%	48%	0%	33%	37%	37%
Neutral	19%	15%	21%	16%	18%	17%	19%	20%	27%	11%	14%	20%	24%	24%	9%	0%	20%	20%	16%
Somewhat disagree	21%	26%	21%	20%	15%	20%	25%	22%	15%	19%	19%	25%	24%	23%	21%	0%	21%	22%	19%
Completely disagree	8%	13%	8%	4%	4%	14%	9%	5%	4%	6%	17%	9%	9%	3%	5%	0%	11%	7%	6%
/ly team feels confident												1	1		1				
Completely agree	26%	19%	21%	32%	38%	26%	20%	26%	23%	37%	26%	25%	22%	23%	29%	0%	27%	23%	30%
Somewhat agree	47%	46%	50%	49%	44%	41%	46%	50%	61%	44%	41%	37%	46%	59%	56%	0%	44%	48%	50%
Neutral	16%	19%	17%	16%	13%	18%	20%	15%	13%	13%	18%	22%	21%	13%	12%	0%	16%	18%	16%
Somewhat disagree	8%	12%	9%	3%	5%	12%	9%	7%	3%	5%	10%	13%	8%	5%	3%	0%	11%	8%	4%
Completely disagree	2%	4%	3%	0%	1%	3%	5%	1%	0%	0%	5%	3%	3%	1%	0%	0%	3%	3%	1%

							PERCE	PTION AN	ID READIN	NESS-CON	NTINUED								
			RC	DLE			ASSETS	UNDER MANA	AGEMENT			GROSS REVE	NUE (IN LAST	12 MONTHS	)	N	UMBER OF T	ЕАМ МЕМВЕ	RS
	ALL RESPONDENTS	CEO	ADVISER	NON- ADVISER MANAGE- MENT	SUPPORT STAFF	LESS THAN \$50M	\$50M- \$99.9M	\$100M- \$249.9M	\$250M- \$499.9M	\$500M+	LESS THAN \$250K	\$250K- \$499.9K	\$500K- \$999.9K	\$1M- \$2.49M	\$2.5M+	1	2-3	4 -7	8+
If you were to undergo a	n OCIE cyberse	ecurity exami	ination today,	how confiden	t are you that	you would pas	s?												
Very confident	18%	12%	15%	33%	23%	13%	12%	17%	21%	34%	14%	10%	13%	19%	27%	13%	13%	16%	29%
Somewhat confident	44%	39%	46%	43%	48%	35%	49%	57%	46%	42%	31%	51%	54%	52%	47%	30%	48%	50%	43%
Neutral	17%	20%	16%	14%	15%	22%	16%	12%	20%	10%	24%	20%	13%	16%	15%	21%	18%	15%	15%
Not very confident	13%	17%	15%	7%	7%	17%	17%	9%	7%	7%	18%	13%	14%	11%	4%	20%	12%	12%	7%
Not at all confident	4%	8%	3%	0%	1%	8%	3%	2%	2%	1%	10%	2%	2%	2%	3%	10%	4%	2%	0%
I don't know	5%	5%	5%	3%	6%	5%	3%	4%	4%	7%	3%	4%	4%	1%	4%	5%	3%	5%	6%
Which elements of crea	ting an overall	cybersecurity	y plan do you	consider the n	nost challeng	ing to impleme	nt?												
Governance and Risk Assessment	23%	20%	31%	14%	14%	21%	30%	13%	29%	21%	14%	38%	14%	21%	29%	17%	15%	35%	18%
Access Rights and Controls	9%	10%	11%	14%	0%	4%	13%	16%	14%	3%	5%	4%	19%	11%	10%	17%	9%	5%	11%
Data Loss Prevention	22%	22%	20%	33%	14%	21%	22%	23%	7%	29%	29%	12%	14%	32%	19%	22%	29%	21%	16%
Vendor Management	23%	34%	11%	24%	29%	25%	26%	26%	21%	18%	29%	31%	19%	21%	19%	33%	24%	16%	26%
Incident Response	11%	7%	7%	14%	29%	18%	0%	6%	21%	15%	14%	4%	10%	16%	5%	6%	12%	9%	16%
Training	12%	7%	20%	0%	14%	11%	9%	16%	7%	15%	10%	12%	24%	0%	19%	6%	12%	14%	13%
Do you feel your approa	ch to dealing w	ith cybersec	urity risks is a	competitive a	advantage rel	ative to other a	advisers?												
Yes	32%	27%	28%	43%	41%	28%	32%	29%	38%	44%	25%	32%	30%	31%	45%	24%	30%	34%	40%
No	39%	46%	44%	31%	25%	42%	40%	43%	35%	30%	45%	44%	40%	40%	38%	44%	45%	35%	30%
I don't know	29%	26%	28%	26%	34%	30%	27%	28%	28%	27%	30%	24%	29%	30%	18%	32%	25%	31%	30%
To what extent do you t	hink your client	s are aware	of the risks as	sociated with	data securit	y?													
Very aware	11%	10%	9%	10%	14%	9%	7%	11%	15%	12%	10%	6%	8%	10%	15%	11%	9%	10%	14%
Somewhat aware	59%	52%	61%	65%	61%	58%	54%	61%	55%	66%	58%	55%	62%	60%	59%	55%	61%	57%	61%
Neutral	11%	13%	11%	10%	9%	12%	14%	13%	11%	4%	12%	14%	10%	12%	8%	11%	11%	11%	11%
Not very aware	17%	23%	17%	13%	14%	19%	23%	13%	17%	15%	18%	22%	19%	15%	16%	21%	18%	19%	12%
Not at all aware	2%	2%	2%	0%	0%	2%	2%	2%	2%	0%	2%	2%	1%	3%	1%	2%	1%	2%	0%
I don't know	1%	1%	0%	2%	2%	0%	0%	1%	0%	3%	0%	0%	1%	0%	0%	1%	1%	1%	1%

							PERCE	PTION AN	D READIN	IESS-CON	ITINUED								
			RO	DLE			ASSETS	UNDER MANA	GEMENT			GROSS REVE	NUE (IN LAST	12 MONTHS	)	N	UMBER OF T	ЕАМ МЕМВЕ	RS
	ALL RESPONDENTS	CEO	ADVISER	NON- ADVISER MANAGE- MENT	SUPPORT STAFF	LESS THAN \$50M	\$50M- \$99.9M	\$100M- \$249.9M	\$250M- \$499.9M	\$500M+	LESS THAN \$250K	\$250K- \$499.9K	\$500K- \$999.9K	\$1M- \$2.49M	\$2.5M+	1	2-3	4 –7	8+
To what extent do you to	hink your clien	ts are worried	d about securi	ty breaches w	ith respect to	their data?													
Very worried	11%	12%	11%	6%	10%	10%	7%	10%	14%	13%	11%	9%	6%	14%	9%	9%	8%	13%	12%
Somewhat worried	52%	49%	56%	58%	45%	49%	55%	56%	52%	52%	51%	51%	52%	51%	51%	53%	51%	49%	57%
Neutral	18%	18%	17%	21%	18%	17%	23%	17%	17%	17%	17%	18%	23%	19%	23%	15%	19%	21%	14%
Not very worried	16%	17%	14%	12%	24%	20%	14%	15%	13%	15%	17%	20%	17%	14%	14%	17%	19%	14%	16%
Not at all worried	1%	2%	1%	1%	0%	1%	1%	0%	2%	1%	1%	1%	1%	0%	1%	2%	1%	0%	0%
I don't know	2%	2%	2%	2%	3%	3%	1%	2%	2%	2%	2%	1%	2%	2%	1%	5%	2%	2%	0%
How much have you spe	nt externally i	n the last 12	months, in tot	al, in order to	define or imp	lement policie	s and proced	ures related t	o cybersecuri	ty?									
We have not invested externally	23%	36%	22%	10%	12%	42%	23%	12%	10%	5%	48%	25%	16%	10%	5%	51%	28%	15%	4%
Less than \$5,000	37%	47%	35%	35%	27%	44%	46%	39%	29%	13%	41%	50%	48%	37%	23%	37%	45%	40%	21%
\$5,000-\$9,999	12%	9%	15%	16%	8%	6%	13%	17%	21%	13%	4%	13%	12%	23%	28%	4%	10%	14%	19%
\$10,000-\$14,999	4%	2%	3%	8%	6%	0%	3%	5%	6%	9%	0%	2%	5%	4%	14%	0%	2%	4%	9%
\$15,000+	6%	4%	4%	12%	8%	1%	2%	6%	5%	23%	1%	1%	2%	9%	11%	1%	2%	6%	15%
I don't know	19%	3%	23%	19%	39%	7%	14%	22%	28%	37%	5%	9%	16%	17%	19%	8%	13%	22%	32%
How much have you inve	ested in interna	al resources i	n the last 12 i	nonths, in tot	al, in order to	define or impl	ement polici	es and proced	ures related to	o cybersecuri	ty?								
We have not invested externally	21%	30%	23%	6%	13%	37%	19%	14%	10%	5%	46%	21%	12%	11%	12%	43%	25%	14%	7%
Less than \$5,000	44%	57%	41%	46%	30%	52%	57%	44%	37%	19%	46%	61%	61%	42%	30%	46%	53%	47%	26%
\$5,000-\$9,999	8%	5%	11%	7%	8%	4%	7%	13%	17%	5%	3%	9%	4%	20%	20%	2%	7%	7%	15%
\$10,000-\$14,999	3%	1%	2%	8%	3%	1%	0%	3%	4%	9%	0%	1%	2%	3%	8%	1%	2%	4%	4%
\$15,000+	5%	4%	3%	12%	7%	1%	3%	4%	6%	19%	0%	0%	4%	7%	14%	1%	1%	5%	15%
I don't know	19%	3%	21%	21%	39%	5%	14%	22%	27%	42%	3%	8%	18%	17%	16%	7%	12%	23%	33%
In the last year, how mu	ch time have y	ou personally	invested in u	nderstanding	or managing t	he implement	ation of polic	ies and proce	dures related	to cybersecu	rity?								
Less than 10 hours	37%	39%	43%	23%	34%	47%	39%	31%	30%	27%	51%	38%	34%	26%	31%	52%	41%	30%	30%
10-19 hours	28%	30%	28%	25%	24%	26%	33%	30%	29%	23%	24%	32%	33%	36%	22%	24%	28%	31%	24%
20–29 hours	13%	12%	11%	14%	13%	10%	10%	15%	16%	13%	10%	15%	9%	20%	12%	9%	12%	12%	17%
30–39 hours	4%	4%	4%	9%	4%	4%	2%	7%	5%	3%	5%	3%	5%	3%	7%	2%	4%	5%	5%
40 hours+	13%	11%	7%	27%	15%	9%	11%	11%	13%	25%	7%	9%	13%	12%	22%	8%	10%	14%	18%
I don't know	6%	3%	7%	3%	10%	3%	5%	6%	6%	9%	3%	2%	5%	2%	7%	4%	4%	7%	7%

								GOVER	NANCE A	ND RISK									
			RO	LE			ASSETS	UNDER MANA	AGEMENT			GROSS REVE	NUE (IN LAST	12 MONTHS	)	N	UMBER OF T	ЕАМ МЕМВЕ	RS
	ALL RESPONDENTS	CEO	ADVISER	NON- ADVISER MANAGE- MENT	SUPPORT STAFF	LESS THAN \$50M	\$50M- \$99.9M	\$100M- \$249.9M	\$250M- \$499.9M	\$500M+	LESS THAN \$250K	\$250K- \$499.9K	\$500K- \$999.9K	\$1M- \$2.49M	\$2.5M+	1	2-3	4-7	8+
Do you feel your approac	h to dealing w	ith cybersec	urity risks is a	competitive a	advantage rela	ative to other a	ndvisers?												
Yes	57%	53%	54%	68%	59%	46%	57%	64%	64%	69%	44%	58%	54%	70%	75%	49%	48%	64%	65%
No	24%	35%	25%	15%	9%	38%	23%	15%	15%	12%	42%	23%	23%	15%	14%	40%	30%	16%	13%
I don't know	19%	12%	21%	17%	32%	16%	20%	21%	20%	18%	14%	19%	23%	16%	11%	11%	22%	20%	22%
What are your plans rela	ted to docume	enting policie	s and procedu	res for govern	nance and risk	assessment?	(if not in pla	ce today)											
I/We are actively working on this now	23%	16%	22%	53%	36%	13%	26%	33%	60%	47%	13%	15%	30%	56%	60%	12%	18%	38%	46%
I/We are not actively working on this, but plan to address it	53%	58%	51%	47%	50%	62%	38%	54%	33%	41%	59%	64%	48%	44%	20%	52%	61%	45%	46%
We don't plan to address this	23%	26%	28%	0%	14%	25%	35%	13%	7%	12%	28%	21%	21%	0%	20%	35%	22%	18%	8%
When was the bulk of th	at work compl	leted?																	
Within last 6 months	36%	42%	39%	24%	36%	38%	41%	37%	30%	31%	43%	36%	32%	34%	32%	45%	41%	31%	32%
6 months-1 year	35%	31%	33%	47%	30%	27%	32%	41%	39%	42%	18%	28%	49%	45%	43%	19%	33%	36%	47%
1–2 years	18%	20%	19%	20%	15%	21%	17%	20%	15%	18%	20%	26%	15%	18%	14%	21%	14%	23%	14%
3 years+	7%	5%	3%	7%	13%	11%	7%	0%	6%	7%	11%	11%	2%	3%	4%	7%	10%	6%	3%
I don't know	4%	1%	6%	2%	6%	3%	2%	2%	9%	2%	7%	0%	2%	0%	7%	7%	2%	4%	3%
For which of the followin	g do you have	formally docu	ımented infori	nation, polici	es or procedu	res?							,						
Protection of client ecords and information	85%	94%	77%	83%	85%	89%	87%	85%	84%	77%	86%	92%	84%	88%	82%	87%	90%	86%	78%
Periodic risk assessments	64%	61%	64%	63%	66%	55%	64%	69%	70%	67%	51%	57%	78%	67%	71%	48%	76%	62%	67%
Firm's organizational structure (specifically positions responsible for cybersecurity- related matters)	59%	52%	56%	63%	68%	50%	58%	65%	57%	65%	43%	71%	51%	69%	64%	37%	54%	70%	65%
Chief Information Security Officer (or equivalent) or other employees responsible for cybersecurity matters	48%	35%	42%	60%	57%	32%	49%	49%	51%	65%	33%	39%	58%	31%	75%	30%	48%	50%	57%
Vulnerability scans and any remediation efforts	37%	32%	40%	38%	32%	32%	33%	36%	35%	50%	27%	33%	40%	33%	61%	33%	43%	32%	41%
Patch management practices (e.g., prompt installation and documentation of critical patches)	34%	31%	29%	50%	30%	25%	18%	44%	32%	50%	22%	27%	27%	38%	50%	22%	33%	37%	39%
Penetration testing (conducted by or on behalf of the firm) including remediation efforts	21%	18%	12%	27%	21%	11%	16%	24%	19%	35%	4%	18%	27%	24%	21%	9%	22%	21%	26%
I don't know	8%	1%	10%	10%	11%	3%	7%	11%	8%	12%	4%	4%	7%	10%	0%	2%	6%	8%	13%
		3%	1%	0%		4%	0%									7%			0%

							GOV	/ERNANCI	AND RIS	K-CONTII	NUED								
			RC	DLE			ASSETS	UNDER MANA	AGEMENT			GROSS REVE	NUE (IN LAST	12 MONTHS	)	N	UMBER OF T	ЕАМ МЕМВЕ	RS
	ALL RESPONDENTS	CEO	ADVISER	NON- ADVISER MANAGE- MENT	SUPPORT STAFF	LESS THAN \$50M	\$50M- \$99.9M	\$100M- \$249.9M	\$250M- \$499.9M	\$500M+	LESS THAN \$250K	\$250K- \$499.9K	\$500K- \$999.9K	\$1M- \$2.49M	\$2.5M+	1	2-3	4 –7	8+
For which of the following	g do you have	documented	l policies and p	procedures?															
Security of customer documents and information	93%	94%	89%	95%	96%	94%	92%	91%	90%	97%	95%	96%	92%	78%	100%	98%	92%	93%	92%
Protection against unauthorized access to customer accounts or information	81%	72%	91%	83%	76%	71%	87%	83%	83%	87%	67%	84%	87%	86%	83%	70%	80%	87%	81%
Protection against anticipated threats to customer information	65%	61%	59%	74%	64%	56%	67%	62%	60%	85%	52%	67%	58%	68%	91%	53%	65%	67%	72%
Permitted and prohibited uses for company provided devices in accessing client information	63%	54%	68%	76%	60%	56%	51%	70%	60%	79%	55%	51%	66%	68%	74%	48%	62%	62%	79%
I don't know	1%	3%	0%	0%	0%	3%	0%	0%	0%	0%	2%	2%	0%	0%	0%	0%	3%	0%	0%
None of the above	0%	1%	0%	0%	0%	1%	0%	0%	0%	0%	0%	0%	3%	0%	0%	3%	0%	0%	0%
Which of the following a	re included in y	your informa	tion regarding	periodic risk	assessment?														
External cybersecurity threats	76%	80%	65%	88%	71%	60%	86%	82%	77%	76%	60%	68%	88%	86%	70%	60%	75%	78%	82%
Internal vulnerabilities	73%	78%	65%	79%	66%	60%	93%	74%	65%	74%	60%	79%	91%	57%	60%	65%	84%	65%	73%
Potential business and compliance consequences	71%	73%	74%	67%	66%	73%	68%	79%	62%	68%	56%	79%	79%	68%	65%	50%	73%	82%	67%
Remediation efforts (if applicable)	35%	24%	28%	45%	46%	28%	25%	42%	38%	41%	12%	46%	35%	43%	30%	30%	33%	33%	42%
I don't know	7%	4%	11%	3%	11%	8%	0%	3%	12%	15%	12%	4%	0%	7%	20%	10%	2%	5%	13%
None of the above	1%	2%	0%	0%	0%	3%	0%	0%	0%	0%	4%	0%	0%	0%	0%	5%	0%	0%	0%
What are your plans rela	ted to docume	enting policie	es and procedu	ures for:															
Protection of client reco	rds and inform	ation?																	
I/We are actively working on this now	71%	50%	75%	67%	100%	67%	100%	50%	100%	60%	80%	50%	67%	0%	75%	80%	33%	80%	75%
I/We are not actively working on this, but plan to address it	18%	25%	13%	33%	0%	17%	0%	50%	0%	20%	20%	0%	33%	100%	0%	20%	33%	20%	0%
We don't plan to address this	12%	25%	13%	0%	0%	17%	0%	0%	0%	20%	0%	50%	0%	0%	25%	0%	33%	0%	25%
Patch management prac	ctices?																		
I/We are actively working on this now	27%	18%	30%	30%	29%	28%	30%	32%	15%	30%	31%	21%	31%	27%	15%	30%	41%	13%	28%
I/We are not actively working on this, but plan to address it	49%	42%	51%	50%	58%	42%	42%	48%	65%	60%	39%	48%	45%	64%	62%	30%	37%	65%	59%
We don't plan to address this	24%	40%	19%	20%	13%	30%	27%	20%	20%	10%	31%	30%	24%	9%	23%	39%	22%	23%	13%

							GO\	/ERNANCI	AND RIS	K-CONTII	NUED								
			RC	DLE			ASSETS	UNDER MAN	AGEMENT			GROSS REVE	NUE (IN LAST	12 MONTHS	)	N	UMBER OF T	ЕАМ МЕМВЕ	RS
	ALL RESPONDENTS	CEO	ADVISER	NON- ADVISER MANAGE- MENT	SUPPORT STAFF	LESS THAN \$50M	\$50M- \$99.9M	\$100M- \$249.9M	\$250M- \$499.9M	\$500M+	LESS THAN \$250K	\$250K- \$499.9K	\$500K- \$999.9K	\$1M- \$2.49M	\$2.5M+	1	2-3	4 -7	8+
What are your plans rela	nted to docume	enting polici	es and procedu	res for: -CON	TINUED														
Chief Information Securi	ity Officer or of	ther employe	ees responsible	for cybersec	urity matters?														
I/We are actively working on this now	41%	24%	50%	64%	41%	26%	42%	64%	57%	36%	19%	41%	53%	44%	43%	21%	45%	50%	45%
I/We are not actively working on this, but plan to address it	33%	37%	29%	21%	41%	43%	26%	27%	21%	36%	42%	41%	13%	36%	29%	32%	42%	25%	35%
We don't plan to address this	26%	39%	21%	14%	18%	32%	32%	9%	21%	27%	39%	19%	33%	20%	29%	46%	13%	25%	20%
Firm's organizational st	ructure?																		
I/We are actively working on this now	39%	24%	35%	62%	45%	27%	47%	31%	58%	55%	27%	36%	39%	33%	67%	36%	37%	37%	54%
I/We are not actively working on this, but plan to address it	32%	30%	39%	31%	36%	33%	40%	31%	25%	27%	31%	45%	39%	22%	11%	20%	44%	37%	23%
We don't plan to address this	29%	45%	26%	8%	18%	39%	13%	38%	17%	18%	42%	18%	22%	44%	22%	44%	19%	26%	23%
Periodic risk assessmer	nts?																		
I/We are actively working on this now	38%	18%	44%	75%	25%	32%	31%	45%	17%	70%	36%	22%	29%	50%	71%	36%	17%	38%	58%
I/We are not actively working on this, but plan to address it	40%	50%	33%	8%	67%	42%	46%	36%	50%	20%	45%	44%	57%	30%	14%	36%	58%	42%	25%
We don't plan to address this	22%	32%	22%	17%	8%	26%	23%	18%	33%	10%	18%	33%	14%	20%	14%	27%	25%	19%	17%
Penetration testing incl	uding remediat	tion efforts?																	
I/We are actively working on this now	25%	13%	22%	39%	39%	20%	26%	25%	28%	33%	27%	22%	28%	18%	29%	23%	27%	24%	28%
I/We are not actively working on this, but plan to address it	46%	43%	53%	42%	44%	42%	44%	44%	56%	52%	38%	41%	48%	57%	52%	31%	42%	55%	53%
We don't plan to address this	29%	43%	25%	19%	17%	38%	29%	31%	16%	15%	36%	38%	24%	25%	19%	46%	31%	21%	20%
Vulnerability scans and	any remediatio	on efforts?																	
I/We are actively working on this now	33%	18%	34%	36%	47%	23%	35%	31%	53%	32%	29%	17%	48%	29%	30%	32%	32%	35%	30%
I/We are not actively working on this, but plan to address it	46%	45%	51%	56%	40%	40%	42%	66%	37%	53%	32%	57%	43%	63%	40%	21%	44%	58%	50%
We don't plan to address this	22%	37%	14%	8%	13%	38%	23%	3%	11%	16%	38%	27%	9%	8%	30%	46%	24%	8%	20%

							A	CCESS RI	GHTS AND	CONTRO	LS								
			R	DLE			ASSETS	UNDER MAN	AGEMENT			GROSS REVE	NUE (IN LAST	12 MONTHS	)	N	IUMBER OF T	EAM MEMBE	RS
	ALL RESPONDENTS	CEO	ADVISER	NON- ADVISER MANAGE- MENT	SUPPORT STAFF	LESS THAN \$50M	\$50M- \$99.9M	\$100M- \$249.9M	\$250M- \$499.9M	\$500M+	LESS THAN \$250K	\$250K- \$499.9K	\$500K- \$999.9K	\$1M- \$2.49M	\$2.5M+	1	2-3	4 –7	8÷
Do you have policies and	l procedures fo	rmally docur	nented today	as it relates to	o access righ	ts and controls	?												
Yes	59%	56%	60%	71%	55%	54%	62%	60%	65%	66%	53%	64%	56%	69%	66%	55%	60%	63%	58%
No	26%	35%	25%	18%	19%	35%	30%	22%	20%	16%	36%	28%	32%	17%	23%	35%	28%	24%	20%
I don't know	15%	9%	15%	11%	26%	11%	8%	18%	15%	18%	11%	9%	12%	14%	11%	10%	12%	13%	23%
What are your plans rela	ted to docume	nting policie	s and procedu	res for access	s rights and c	ontrols? (if not	t in place tod	lay)											
I/We are actively working on this now	17%	13%	13%	35%	24%	11%	2%	21%	37%	48%	9%	10%	18%	17%	63%	5%	16%	14%	39%
I/We are not actively working on this, but plan to address it	44%	42%	46%	41%	48%	39%	60%	44%	42%	38%	37%	56%	50%	39%	25%	35%	50%	50%	37%
We don't plan to address this	39%	46%	41%	24%	28%	49%	37%	35%	21%	14%	53%	33%	32%	44%	13%	60%	34%	36%	24%
When was the bulk of th	at work compl	eted?																	
Within last 6 months	29%	35%	26%	22%	31%	32%	33%	34%	23%	15%	40%	29%	29%	26%	10%	26%	41%	25%	20%
6 months-1 year	32%	31%	29%	40%	27%	21%	36%	30%	35%	45%	19%	24%	42%	32%	45%	29%	23%	36%	43%
1–2 years	22%	24%	22%	24%	18%	26%	17%	27%	26%	15%	26%	24%	16%	32%	20%	31%	23%	22%	16%
3 years+	10%	8%	14%	7%	11%	14%	11%	2%	6%	15%	13%	11%	11%	3%	15%	9%	11%	10%	10%
I don't know	7%	2%	9%	7%	13%	7%	3%	7%	10%	10%	2%	11%	3%	8%	10%	6%	3%	8%	12%
For which of the followin	g do you have	formally docu	umented infor	mation, polici	es or procedu	ires?						,	,						
Verification of the authenticity of customer requests to transfer funds	67%	63%	56%	84%	69%	65%	62%	67%	72%	70%	59%	68%	64%	72%	65%	60%	65%	68%	72%
Employee access rights and controls	63%	55%	55%	76%	73%	55%	55%	65%	67%	74%	46%	70%	64%	64%	65%	44%	62%	64%	76%
A corporate information security policy	56%	43%	53%	67%	71%	48%	57%	63%	64%	57%	47%	55%	64%	44%	52%	40%	60%	62%	57%
System applications and related login security protocols	53%	45%	37%	69%	65%	42%	48%	59%	67%	57%	31%	57%	62%	49%	65%	42%	48%	60%	59%
Encryption of devices used to access systems, including ability to remotely monitor, track and deactivate devices	45%	42%	36%	51%	55%	42%	38%	39%	50%	59%	36%	43%	38%	46%	39%	42%	35%	53%	50%
Reviews of employee access rights/ restrictions regarding job-specific resources within the network	42%	41%	33%	47%	53%	36%	31%	47%	36%	59%	32%	47%	42%	46%	39%	33%	40%	48%	43%
Log-in attempts, log-in failures, lockouts and unlocks or resets for perimeter-facing systems	41%	32%	40%	57%	43%	40%	31%	37%	42%	52%	37%	45%	33%	41%	43%	35%	39%	43%	45%
Customer complaints received by the firm related to customer access	41%	38%	36%	49%	45%	40%	29%	43%	39%	48%	36%	45%	31%	36%	43%	33%	35%	48%	43%
Internal audits conducted by the firm regarding access rights and controls	33%	24%	25%	45%	41%	23%	26%	29%	33%	54%	22%	34%	29%	44%	35%	23%	24%	37%	45%
l don't know	11%	13%	12%	6%	8%	12%	10%	8%	11%	13%	17%	2%	11%	3%	13%	14%	10%	9%	12%
None of the above	2%	4%	1%	2%	0%	2%	2%	2%	3%	0%	3%	2%	2%	0%	0%	5%	2%	1%	0%

							ACCESS	RIGHTS	AND CONT	ROLS-CO	NTINUED								
			RC	LE			ASSETS	UNDER MANA	AGEMENT			GROSS REVE	NUE (IN LAST	12 MONTHS	)	N	UMBER OF T	ЕАМ МЕМВЕ	RS
	ALL RESPONDENTS	CEO	ADVISER	NON- ADVISER MANAGE- MENT	SUPPORT STAFF	LESS THAN \$50M	\$50M- \$99.9M	\$100M- \$249.9M	\$250M- \$499.9M	\$500M+	LESS THAN \$250K	\$250K- \$499.9K	\$500K- \$999.9K	\$1M- \$2.49M	\$2.5M+	1	2-3	4 –7	8+
Which of the following a	re included in	your informat	ion regarding	unauthorized	access?														
Access control policy	74%	78%	81%	77%	55%	77%	64%	77%	76%	67%	88%	77%	59%	69%	86%	85%	69%	81%	67%
Acceptable use policy	69%	81%	70%	73%	35%	71%	86%	69%	53%	67%	65%	86%	88%	56%	71%	69%	69%	75%	60%
Administrative management of systems	67%	59%	70%	67%	70%	66%	71%	46%	71%	67%	59%	77%	76%	63%	57%	46%	72%	75%	60%
l don't know	5%	4%	4%	3%	10%	6%	0%	0%	6%	8%	6%	5%	0%	0%	0%	15%	3%	3%	3%
None of the above	1%	0%	0%	0%	5%	0%	0%	8%	0%	0%	0%	0%	6%	0%	0%	0%	0%	3%	0%
Which of the following a	re included in	your corporat	e information	security polic	y information	regarding una	uthorized ac	cess?											
pdating or terminating access rights based on personnel or system changes	57%	52%	50%	77%	52%	43%	50%	70%	50%	68%	37%	52%	69%	40%	75%	47%	52%	61%	63%
Former employees' date their access to the firm's systems was terminated	50%	52%	39%	68%	42%	46%	20%	63%	55%	56%	41%	43%	69%	33%	58%	59%	43%	54%	50%
ormer employees' last date of employment	49%	38%	47%	74%	39%	43%	35%	60%	45%	56%	44%	39%	65%	33%	58%	47%	43%	50%	56%
Employee access rights, including the employee's role or group membership	44%	41%	39%	61%	39%	43%	35%	37%	36%	60%	33%	48%	46%	20%	58%	29%	43%	48%	47%
Changes to access rights	40%	38%	39%	52%	30%	41%	40%	33%	23%	52%	41%	39%	35%	20%	33%	41%	34%	41%	44%
Manager approvals for those changes	37%	52%	26%	45%	27%	38%	25%	33%	32%	52%	37%	35%	42%	7%	42%	41%	27%	46%	38%
Any management approval required for changes to access rights or controls	35%	38%	26%	35%	33%	30%	35%	27%	32%	48%	26%	43%	42%	7%	33%	29%	34%	41%	28%
Evidence of tracking of mployee access rights	27%	31%	21%	42%	21%	30%	15%	13%	14%	52%	33%	26%	15%	7%	33%	29%	25%	24%	34%
Date access for reassigned employees was modified	21%	24%	11%	35%	18%	22%	15%	13%	5%	44%	19%	17%	27%	0%	25%	35%	16%	17%	25%
ate of reassignment of current employees to a new group or function	20%	21%	18%	26%	18%	22%	15%	7%	18%	36%	22%	17%	19%	0%	17%	41%	14%	17%	22%
I don't know	14%	14%	13%	3%	27%	11%	5%	7%	27%	24%	11%	9%	0%	33%	8%	6%	7%	17%	22%
None of the above	9%	14%	8%	10%	6%	14%	20%	3%	5%	4%	22%	9%	4%	13%	8%	29%	14%	0%	6%
Oo your firm policies reg	arding devices	used to acc	ess the firms s	system extern	ally including	information o	n?				7		•						
Encryption of such devices	65%	76%	56%	65%	67%	65%	60%	59%	63%	72%	70%	52%	62%	59%	57%	73%	63%	70%	58%
Ability to remotely monitor, track, and deactivate remote devices	57%	45%	63%	69%	58%	62%	27%	59%	56%	66%	57%	52%	33%	65%	71%	60%	46%	58%	67%
None of the above	20%	21%	19%	15%	21%	16%	40%	23%	25%	10%	17%	24%	33%	29%	14%	20%	23%	20%	189

							ACCESS	RIGHTS	AND CONT	ROLS-CO	NTINUED								
			RC	DLE			ASSETS	UNDER MAN	AGEMENT			GROSS REVE	NUE (IN LAST	12 MONTHS	)	N	UMBER OF TI	ЕАМ МЕМВЕ	RS
	ALL RESPONDENTS	CEO	ADVISER	NON- ADVISER MANAGE- MENT	SUPPORT STAFF	LESS THAN \$50M	\$50M- \$99.9M	\$100M- \$249.9M	\$250M- \$499.9M	\$500M+	LESS THAN \$250K	\$250K- \$499.9K	\$500K- \$999.9K	\$1M- \$2.49M	\$2.5M+	1	2-3	4 –7	8+
What are your plans rela	ated to docume	enting proce	dures for:																
Prevention/identification	on of unauthoriz	zed parties g	aining access	to network, re	esources or d	evices.													
I/We are actively working on this now	37%	38%	34%	38%	41%	31%	35%	48%	50%	25%	41%	21%	38%	53%	23%	24%	44%	39%	29%
I/We are not actively working on this, but plan to address it	46%	35%	51%	46%	45%	47%	53%	41%	25%	56%	34%	68%	57%	41%	54%	38%	46%	55%	41%
We don't plan to address this	17%	26%	14%	15%	14%	22%	12%	10%	25%	19%	24%	11%	5%	6%	23%	38%	10%	6%	29%
A corporate information	security policy	y.																	
I/We are actively working on this now	39%	55%	25%	40%	30%	44%	64%	43%	13%	23%	47%	35%	45%	40%	38%	29%	44%	50%	25%
I/We are not actively working on this, but plan to address it	41%	23%	54%	40%	50%	34%	36%	29%	50%	62%	32%	47%	36%	40%	63%	41%	40%	32%	56%
We don't plan to address this	20%	23%	21%	20%	20%	22%	0%	29%	38%	15%	21%	18%	18%	20%	0%	29%	16%	18%	19%
Employee access rights	and controls.																		
I/We are actively working on this now	32%	19%	35%	38%	38%	22%	45%	42%	43%	17%	24%	40%	50%	45%	20%	35%	14%	45%	40%
I/We are not actively working on this, but plan to address it	41%	48%	48%	25%	25%	41%	36%	33%	29%	83%	33%	50%	50%	36%	60%	12%	62%	45%	40%
We don't plan to address this	27%	33%	17%	38%	38%	37%	18%	25%	29%	0%	43%	10%	0%	18%	20%	53%	24%	10%	20%
System applications and	d related login	security prof	tocols.																
I/We are actively working on this now	39%	36%	36%	33%	58%	33%	54%	47%	20%	38%	29%	47%	50%	50%	20%	35%	34%	41%	50%
I/We are not actively working on this, but plan to address it	36%	36%	39%	44%	17%	39%	23%	27%	60%	38%	39%	29%	30%	43%	40%	24%	41%	45%	25%
We don't plan to address this	25%	29%	24%	22%	25%	28%	23%	27%	20%	23%	32%	24%	20%	7%	40%	41%	25%	14%	25%
Log-in attempts, log-in f	failures, lockou	its and unloc	ks or resets fo	r perimeter-fa	cing systems														
I/We are actively working on this now	26%	22%	26%	31%	30%	24%	42%	25%	15%	20%	27%	25%	26%	31%	20%	19%	30%	28%	24%
I/We are not actively working on this, but plan to address it	43%	43%	41%	38%	45%	35%	26%	46%	62%	60%	38%	35%	52%	56%	50%	33%	35%	56%	48%
We don't plan to address this	31%	35%	32%	31%	25%	41%	32%	29%	23%	20%	35%	40%	22%	13%	30%	48%	35%	16%	29%
Instances of anyone rec	eiving access	to firm data/	systems withou	out authorizati	on.							·	·	·					
I/We are actively working on this now	34%	27%	35%	30%	48%	26%	54%	41%	30%	21%	30%	38%	47%	19%	19%	20%	38%	40%	31%
I/We are not actively working on this, but plan to address it	46%	43%	47%	55%	32%	43%	38%	35%	55%	63%	36%	50%	44%	62%	63%	40%	42%	49%	52%
We don't plan to address this	20%	30%	19%	15%	19%	30%	8%	24%	15%	16%	33%	12%	9%	19%	19%	40%	20%	12%	17%

							ACCESS	RIGHTS	AND CONT	ROLS-CO	NTINUED								
			RO	LE			ASSETS	UNDER MANA	AGEMENT			GROSS REVE	NUE (IN LAST	12 MONTHS	)	N	UMBER OF TI	EAM MEMBE	RS
	ALL RESPONDENTS	CEO	ADVISER	NON- ADVISER MANAGE- MENT	SUPPORT STAFF	LESS THAN \$50M	\$50M- \$99.9M	\$100M- \$249.9M	\$250M- \$499.9M	\$500M+	LESS THAN \$250K	\$250K- \$499.9K	\$500K- \$999.9K	\$1M- \$2.49M	\$2.5M+	1	2-3	4 –7	8+
What are your plans rela	ted to docume	nting proced	lures for: -CON	ITINUED															
System notifications to (	users (employe	es and custo	omers) of appr	opriate usage	obligations v	when logging i	nto the firm's	system.											
I/We are actively working on this now	23%	23%	12%	27%	32%	18%	43%	21%	30%	5%	12%	36%	32%	17%	14%	17%	27%	24%	16%
I/We are not actively working on this, but plan to address it	44%	39%	48%	36%	52%	43%	35%	38%	40%	67%	45%	32%	43%	52%	43%	35%	37%	54%	48%
We don't plan to address this	33%	39%	40%	36%	16%	39%	22%	41%	30%	29%	42%	32%	25%	30%	43%	48%	35%	22%	36%
Devices used to access	the firm's syst	em externall	y.																
I/We are actively working on this now	33%	32%	38%	38%	29%	21%	71%	40%	18%	22%	24%	33%	44%	57%	33%	24%	36%	40%	25%
I/We are not actively working on this, but plan to address it	41%	36%	31%	54%	47%	41%	21%	30%	64%	56%	32%	50%	31%	36%	50%	33%	36%	48%	50%
We don't plan to address this	26%	32%	31%	8%	24%	38%	7%	30%	18%	22%	44%	17%	25%	7%	17%	43%	27%	12%	25%
Encryption of devices us	ed to access s	ystems, incl	uding ability to	remotely mo	nitor, track,	and deactivate	devices.												
I/We are actively working on this now	33%	35%	28%	50%	29%	24%	47%	40%	25%	42%	22%	41%	32%	41%	45%	22%	37%	32%	33%
I/We are not actively working on this, but plan to address it	45%	35%	44%	39%	59%	39%	35%	48%	58%	42%	44%	32%	50%	53%	45%	33%	42%	50%	56%
We don't plan to address this	22%	29%	28%	11%	12%	37%	18%	12%	17%	17%	33%	27%	18%	6%	9%	44%	21%	18%	11%
Customer complaints re	ceived by the f	irm related t	o customer ac	cess.															
I/We are actively working on this now	25%	31%	26%	13%	30%	32%	50%	24%	7%	6%	31%	37%	33%	18%	0%	20%	32%	28%	15%
I/We are not actively working on this, but plan to address it	40%	31%	41%	44%	45%	32%	28%	38%	47%	63%	35%	37%	46%	29%	70%	30%	34%	48%	50%
We don't plan to address this	35%	38%	32%	44%	25%	35%	22%	38%	47%	31%	35%	26%	21%	53%	30%	50%	34%	24%	35%
Verification of the authe	nticity of custo	omer request	s to transfer fo	ınds.															
I/We are actively working on this now	56%	50%	48%	67%	80%	56%	67%	82%	50%	29%	54%	58%	50%	78%	20%	44%	65%	50%	57%
I/We are not actively working on this, but plan to address it	22%	13%	39%	0%	0%	17%	22%	9%	17%	57%	23%	8%	40%	22%	40%	0%	30%	28%	14%
We don't plan to address this	22%	38%	13%	33%	20%	28%	11%	9%	33%	14%	23%	33%	10%	0%	40%	56%	5%	22%	29%
Reviews of employee acc	cess rights/re	strictions reg	garding job-spe	cific resource	s within the	network.													
I/We are actively working on this now	33%	26%	32%	39%	47%	29%	58%	30%	24%	25%	25%	42%	50%	31%	27%	29%	32%	39%	33%
I/We are not actively working on this, but plan to address it	40%	35%	47%	39%	18%	39%	21%	40%	47%	58%	36%	42%	35%	38%	55%	19%	50%	42%	38%
We don't plan to address this	27%	39%	21%	22%	35%	32%	21%	30%	29%	17%	39%	16%	15%	31%	18%	52%	18%	19%	29%
Internal audits conducte	ed by the firm r	egarding acc	ess rights and	controls.															
I/We are actively working on this now	27%	26%	19%	35%	43%	22%	42%	31%	25%	21%	27%	21%	40%	31%	8%	29%	24%	35%	19%
I/We are not actively working on this, but plan to address it	47%	48%	51%	35%	43%	47%	37%	45%	69%	43%	42%	50%	52%	50%	50%	33%	49%	51%	52%
We don't plan to address this	25%	26%	30%	30%	14%	31%	21%	24%	6%	36%	30%	29%	8%	19%	42%	38%	27%	14%	29%

								DATA L	.OSS PREV	ENTION									
			R	OLE			ASSETS	UNDER MANA	AGEMENT			GROSS REVE	NUE (IN LAST	12 MONTHS	)	N	UMBER OF T	EAM MEMBEI	RS
	ALL RESPONDENTS	CEO	ADVISER	NON- ADVISER MANAGE- MENT	SUPPORT STAFF	LESS THAN \$50M	\$50M- \$99.9M	\$100M- \$249.9M	\$250M- \$499.9M	\$500M+	LESS THAN \$250K	\$250K- \$499.9K	\$500K- \$999.9K	\$1M- \$2.49M	\$2.5M+	1	2-3	4 –7	8+
Do you have policies and	l procedures f	ormally docur	nented today	as it relates t	o data loss pr	evention?													
Yes	58%	54%	56%	66%	61%	48%	69%	60%	60%	65%	47%	61%	63%	63%	73%	46%	59%	63%	59%
No	24%	35%	22%	22%	8%	39%	17%	14%	16%	15%	40%	27%	20%	15%	15%	40%	27%	16%	15%
I don't know	19%	11%	22%	13%	31%	13%	14%	26%	24%	20%	14%	12%	17%	21%	12%	14%	14%	21%	26%
What are your plans rela	ted to docume	enting policie	s and procedu	ires for data lo	oss preventior	1?													
I/We are actively working on this now	18%	16%	11%	42%	8%	10%	17%	29%	29%	37%	10%	11%	27%	20%	60%	13%	17%	17%	29%
I/We are not actively working on this, but plan to address it	64%	62%	72%	53%	67%	69%	57%	67%	50%	58%	68%	74%	62%	80%	40%	61%	68%	67%	61%
We don't plan to address this	18%	22%	18%	5%	25%	21%	26%	5%	21%	5%	23%	14%	12%	0%	0%	26%	14%	17%	11%
When was the bulk of th	at work comp	leted?																	
Within last 6 months	29%	39%	28%	18%	26%	37%	32%	28%	17%	23%	32%	45%	24%	27%	22%	27%	38%	26%	22%
6 months-1 year	31%	31%	31%	29%	36%	21%	36%	40%	22%	33%	20%	17%	48%	33%	35%	33%	21%	35%	40%
1–2 years	24%	16%	27%	29%	24%	22%	16%	21%	39%	31%	23%	24%	17%	33%	35%	23%	19%	26%	26%
3 years+	13%	15%	11%	18%	10%	17%	16%	9%	17%	8%	18%	14%	11%	7%	9%	10%	21%	10%	10%
I don't know	3%	0%	3%	5%	5%	3%	0%	2%	4%	5%	7%	0%	0%	0%	0%	7%	1%	3%	2%
Policies and procedures related to monitoring unauthorized distribution of sensitive information outside of the firm (e.g. through email, physical media, hard copy)	67%	61%	75%	76%	64%	64%	57%	64%	69%	86%	63%	70%	64%	68%	74%	59%	61%	69%	77%
Policies and procedures related to enterprise data loss prevention and information	65%	66%	65%	68%	62%	61%	59%	72%	73%	64%	63%	66%	62%	84%	63%	74%	63%	68%	60%
I don't know	8%	4%	7%	7%	11%	7%	10%	4%	12%	7%	6%	6%	6%	0%	15%	0%	11%	9%	6%
None of the above	4%	7%	6%	0%	2%	8%	2%	4%	0%	2%	8%	4%	4%	3%	0%	12%	4%	3%	2%
Which of the following a	re included in	your policies	regarding ent	erprise data lo	oss preventior	1?													
Systems, utilities, and tools used to prevent, detect, and monitor data loss as it relates to PII and access to customer	63%	57%	64%	75%	63%	58%	62%	59%	74%	68%	50%	65%	77%	58%	76%	56%	60%	69%	64%
Data mapping: understanding information ownership	41%	37%	43%	54%	37%	29%	24%	35%	53%	64%	28%	29%	42%	38%	59%	32%	32%	42%	58%
Data mapping: how the firm documents or evidences personally identifiable information ("PII")	37%	26%	40%	50%	40%	31%	28%	26%	42%	57%	31%	29%	35%	23%	59%	28%	30%	42%	45%
I don't know	21%	24%	21%	11%	23%	24%	21%	29%	11%	14%	28%	19%	16%	23%	6%	12%	28%	23%	12%
None of the above	6%	13%	2%	4%	7%	7%	14%	9%	0%	0%	13%	6%	3%	8%	6%	20%	8%	0%	3%

							DAT	A LOSS P	REVENTIO	N-CONTII	NUED								
			RO	DLE				UNDER MAN				GROSS REVE	NUE (IN LAST	12 MONTHS	)	N	UMBER OF T	EAM MEMBE	RS
	ALL RESPONDENTS	CEO	ADVISER	NON- ADVISER MANAGE- MENT	SUPPORT STAFF	LESS THAN \$50M	\$50M- \$99.9M	\$100M- \$249.9M	\$250M- \$499.9M	\$500M+	LESS THAN \$250K	\$250K- \$499.9K	\$500K- \$999.9K	\$1M- \$2.49M	\$2.5M+	1	2–3	4 –7	8+
Which of the following d	lo you have in p	olace related	to enterprise	data loss prev	ention?										-		!		
Firm policies related to data classification	50%	40%	53%	57%	48%	44%	39%	50%	53%	59%	31%	65%	57%	27%	71%	36%	46%	55%	59%
Risk level associated with each category of data	35%	38%	30%	36%	38%	29%	21%	21%	42%	63%	25%	26%	43%	19%	65%	28%	26%	41%	44%
Factors considered when classifying data	30%	22%	32%	43%	34%	22%	29%	24%	32%	44%	16%	26%	50%	15%	35%	16%	24%	39%	38%
I don't know	25%	24%	30%	21%	24%	27%	18%	38%	16%	22%	34%	16%	17%	42%	6%	24%	26%	27%	19%
None of the above	13%	22%	9%	4%	14%	18%	25%	12%	5%	4%	25%	13%	13%	12%	6%	28%	20%	4%	6%
What are your plans rela	ated to docume	enting policie	s and procedu	ires for:															
Policies and procedures	related to ent	erprise data l	oss preventio	n and informat	ion.														
I/We are actively working on this now	15%	10%	21%	10%	23%	13%	20%	0%	0%	33%	13%	8%	19%	0%	0%	22%	5%	18%	22%
I/We are not actively working on this, but plan to address it	65%	81%	58%	60%	46%	67%	73%	70%	75%	42%	69%	77%	63%	80%	67%	67%	86%	59%	44%
We don't plan to address this	20%	10%	21%	30%	31%	21%	7%	30%	25%	25%	19%	15%	19%	20%	33%	11%	10%	24%	33%
Policies and procedures	related to mo	nitoring unau	thorized distri	bution of sens	itive informat	tion outside of	the firm.												
I/We are actively working on this now	27%	13%	42%	43%	25%	18%	29%	33%	40%	33%	13%	36%	38%	20%	33%	14%	29%	31%	33%
I/We are not actively working on this, but plan to address it	58%	70%	42%	57%	50%	64%	50%	53%	60%	67%	63%	55%	38%	70%	67%	71%	48%	69%	44%
We don't plan to address this	15%	17%	17%	0%	25%	18%	21%	13%	0%	0%	25%	9%	23%	10%	0%	14%	24%	0%	22%

								VENDO	OR MANAG	EMENT									
			R	OLE			ASSETS	UNDER MANA	AGEMENT			GROSS REVE	NUE (IN LAST	12 MONTHS		N	UMBER OF T	EAM MEMBE	RS
	ALL RESPONDENTS	CEO	ADVISER	NON- ADVISER MANAGE- MENT	SUPPORT STAFF	LESS THAN \$50M	\$50M- \$99.9M	\$100M- \$249.9M	\$250M- \$499.9M	\$500M+	LESS THAN \$250K	\$250K- \$499.9K	\$500K- \$999.9K	\$1M- \$2.49M	\$2.5M+	1	2-3	4 –7	8+
Do you have policies and	d procedures fo	ormally docu	mented today		vendor man	agement?													
Yes	43%	38%	43%	56%	43%	30%	48%	50%	47%	56%	29%	46%	47%	55%	60%	25%	42%	49%	51%
No	35%	53%	28%	26%	18%	53%	33%	22%	27%	16%	54%	39%	32%	23%	24%	58%	39%	26%	20%
l don't know	23%	9%	29%	18%	39%	16%	20%	28%	26%	28%	17%	15%	21%	23%	16%	17%	19%	25%	29%
What are your plans rela	ted to docume	enting policie	s and procedu	ires for vendo	managemen	t? (if not in pla	ce now)	,	,				,		,	,			
I/We are actively working on this now	12%	8%	7%	41%	8%	6%	14%	18%	22%	30%	6%	8%	24%	23%	25%	2%	13%	19%	19%
I/We are not actively working on this, but plan to address it	49%	47%	60%	27%	50%	46%	47%	52%	61%	55%	43%	51%	45%	64%	56%	40%	52%	53%	56%
We don't plan to address this	40%	44%	33%	32%	42%	48%	40%	30%	17%	15%	51%	41%	31%	14%	19%	57%	35%	29%	25%
When was the bulk of th	at work compl	leted?																	
Within last 6 months	32%	41%	28%	28%	31%	41%	39%	33%	18%	22%	46%	39%	30%	29%	20%	54%	43%	22%	23%
6 months-1 year	31%	21%	35%	33%	31%	23%	35%	30%	29%	36%	13%	29%	37%	43%	30%	8%	17%	40%	43%
1–2 years	23%	26%	19%	28%	22%	18%	17%	27%	29%	31%	17%	23%	26%	14%	40%	23%	22%	22%	28%
3 years+	13%	12%	19%	8%	13%	18%	9%	10%	24%	6%	25%	10%	7%	14%	5%	15%	17%	14%	5%
I don't know	1%	0%	0%	3%	3%	0%	0%	0%	0%	6%	0%	0%	0%	0%	5%	0%	0%	2%	3%
Which of the following d	o you have for	mally docume	ented informat	tion, policies o	r procedures	?		,	,				,		,	,			
Vendors with access to the firm's network or data	70%	58%	64%	84%	74%	57%	58%	73%	80%	83%	56%	61%	70%	73%	81%	40%	65%	70%	86%
Third-party vendors	68%	66%	60%	84%	63%	64%	65%	67%	50%	86%	52%	67%	70%	68%	81%	60%	65%	72%	70%
Third-party vendors that facilitate the mitigation of cybersecurity risks	46%	34%	47%	51%	49%	33%	46%	48%	40%	58%	33%	42%	50%	45%	48%	27%	47%	48%	49%
Sample documents or notices required of third-party vendors	39%	34%	30%	41%	49%	29%	38%	30%	30%	58%	26%	36%	37%	27%	67%	27%	31%	46%	42%
Contingency plans for vendors	35%	34%	38%	32%	31%	38%	31%	30%	30%	39%	44%	27%	33%	27%	38%	47%	35%	33%	33%
I don't know	4%	3%	6%	3%	6%	2%	4%	9%	10%	0%	7%	0%	7%	5%	5%	7%	4%	4%	5%
None of the above	3%	8%	2%	0%	3%	5%	8%	0%	5%	0%	4%	6%	3%	0%	0%	7%	2%	4%	2%
Which of the following a	re included in	your policies	related to thir	d-party vendo	rs?														
Contracts, agreements, and the related approval process	82%	92%	68%	87%	76%	85%	71%	76%	90%	84%	86%	82%	76%	71%	76%	89%	91%	67%	90%
Due diligence with regard to vendor selection	80%	84%	79%	81%	76%	81%	65%	90%	100%	74%	86%	82%	76%	79%	71%	67%	84%	79%	79%
Risk assessments, risk management, and performance measurements required of vendors	61%	76%	57%	65%	43%	63%	53%	52%	80%	65%	57%	59%	57%	64%	82%	56%	53%	64%	69%
Supervision, monitoring, tracking and access control	56%	60%	57%	58%	43%	52%	41%	57%	40%	68%	43%	55%	67%	36%	71%	22%	59%	56%	62%
l don't know	6%	4%	7%	0%	14%	0%	12%	5%	0%	10%	0%	5%	5%	7%	12%	0%	0%	13%	3%
None of the above	0%	0%	0%	0%	0%	0%	0%	0%	0%	0%	0%	0%	0%	0%	0%	0%	0%	0%	0%

							VE	NDOR MAI	NAGEMEN	T-CONTIN	IUED								
			R	DLE			ASSETS	UNDER MANA	AGEMENT			GROSS REVE	NUE (IN LAST	12 MONTHS	)	N	UMBER OF T	ЕАМ МЕМВЕ	RS
	ALL RESPONDENTS	CEO	ADVISER	NON- ADVISER MANAGE- MENT	SUPPORT STAFF	LESS THAN \$50M	\$50M- \$99.9M	\$100M- \$249.9M	\$250M- \$499.9M	\$500M+	LESS THAN \$250K	\$250K- \$499.9K	\$500K- \$999.9K	\$1M- \$2.49M	\$2.5M+	1	2-3	4-7	8+
What are your plans rela	nted to docume	enting policie	es and procedu	ires for:															
Third-party vendors.																			
I/We are actively working on this now	33%	18%	31%	40%	45%	23%	25%	38%	50%	20%	30%	18%	29%	33%	0%	50%	20%	23%	55%
I/We are not actively working on this, but plan to address it	47%	45%	50%	60%	36%	38%	50%	38%	50%	80%	50%	36%	71%	33%	100%	25%	33%	69%	45%
We don't plan to address this	21%	36%	19%	0%	18%	38%	25%	25%	0%	0%	20%	45%	0%	33%	0%	25%	47%	8%	0%
Vendors with access to	the firm's netv	vork or data.	·															`	
I/We are actively working on this now	29%	29%	29%	17%	43%	25%	50%	17%	0%	33%	11%	31%	43%	33%	33%	29%	20%	43%	20%
I/We are not actively working on this, but plan to address it	32%	21%	36%	50%	29%	38%	10%	50%	33%	33%	56%	23%	43%	17%	33%	43%	20%	43%	20%
We don't plan to address this	39%	50%	36%	33%	29%	38%	40%	33%	67%	33%	33%	46%	14%	50%	33%	29%	60%	14%	60%
Third-party vendors that	facilitate the	mitigation of	f cybersecurity	risks.															
I/We are actively working on this now	34%	39%	27%	41%	31%	31%	31%	43%	10%	47%	27%	42%	38%	18%	30%	22%	38%	38%	30%
I/We are not actively working on this, but plan to address it	38%	17%	36%	53%	50%	19%	46%	36%	70%	47%	13%	32%	38%	55%	60%	11%	33%	38%	55%
We don't plan to address this	28%	43%	36%	6%	19%	50%	23%	21%	20%	7%	60%	26%	23%	27%	10%	67%	29%	23%	15%
Contingency plans for v	endors.								,	,									
I/We are actively working on this now	25%	22%	19%	38%	23%	21%	29%	30%	8%	32%	8%	33%	28%	20%	33%	50%	30%	18%	22%
I/We are not actively working on this, but plan to address it	45%	39%	42%	54%	41%	29%	41%	50%	67%	50%	33%	38%	50%	53%	67%	0%	27%	62%	56%
We don't plan to address this	30%	39%	38%	8%	36%	50%	29%	20%	25%	18%	58%	29%	22%	27%	0%	50%	43%	21%	22%
Sample documents or n	otices required	of third-part	ty vendors.																
I/We are actively working on this now	26%	30%	17%	38%	20%	29%	27%	26%	17%	27%	18%	33%	29%	29%	17%	44%	28%	19%	23%
I/We are not actively working on this, but plan to address it	44%	35%	50%	43%	47%	25%	47%	63%	58%	47%	35%	38%	53%	50%	50%	11%	41%	63%	41%
We don't plan to address this	30%	35%	33%	19%	33%	46%	27%	11%	25%	27%	47%	29%	18%	21%	33%	44%	31%	19%	36%

								INCIE	ENT RESE	PONSE									
			R	OLE			ASSETS	UNDER MANA	AGEMENT			GROSS REVE	NUE (IN LAST	12 MONTHS	)	N	UMBER OF T	ЕАМ МЕМВЕ	RS
	ALL RESPONDENTS	CEO	ADVISER	NON- ADVISER MANAGE- MENT	SUPPORT STAFF	LESS THAN \$50M	\$50M- \$99.9M	\$100M- \$249.9M	\$250M- \$499.9M	\$500M+	LESS THAN \$250K	\$250K- \$499.9K	\$500K- \$999.9K	\$1M- \$2.49M	\$2.5M+	1	2-3	4 –7	8+
Do you have policies and	procedures fo	rmally docur	nented today	as it relates t	o incident res	ponse?													
Yes	43%	34%	45%	58%	48%	30%	46%	50%	51%	57%	32%	39%	44%	51%	58%	28%	41%	49%	50%
No	34%	54%	28%	25%	16%	53%	33%	21%	32%	17%	52%	38%	34%	21%	28%	57%	38%	24%	22%
I don't know	23%	12%	27%	18%	36%	18%	21%	29%	18%	26%	15%	23%	21%	28%	13%	15%	20%	26%	27%
What are your plans rela	ted to docume	nting policie	s and procedu	ires for incide	nt response?	(if not in place	now)												
I/We are actively working on this now	14%	10%	11%	24%	27%	10%	16%	19%	22%	29%	8%	12%	18%	25%	26%	8%	15%	16%	25%
I/We are not actively working on this, but plan to address it	61%	60%	63%	71%	55%	58%	53%	74%	63%	62%	57%	63%	64%	70%	63%	57%	57%	71%	63%
We don't plan to address this	25%	29%	26%	5%	18%	32%	30%	6%	15%	10%	36%	24%	18%	5%	11%	35%	28%	13%	13%
When was the bulk of the	at work compl	eted?																	
Within last 6 months	27%	39%	23%	30%	18%	27%	39%	28%	17%	24%	38%	25%	31%	28%	28%	43%	28%	23%	25%
6 months-1 year	37%	36%	41%	33%	32%	30%	39%	40%	39%	41%	14%	29%	52%	39%	28%	21%	40%	36%	42%
1–2 years	25%	21%	23%	27%	32%	30%	14%	20%	39%	24%	29%	38%	10%	33%	33%	21%	19%	30%	28%
3 years+	7%	3%	10%	6%	7%	10%	7%	8%	0%	9%	10%	8%	7%	0%	11%	7%	12%	6%	3%
I don't know	4%	0%	3%	3%	11%	3%	0%	4%	6%	3%	10%	0%	0%	0%	0%	7%	2%	4%	3%
Which of the following do	o you have for	nally docume	ented today as	s it relates to i	ncident respo	nse?													
Business continuity plan in case of cybersecurity incident	75%	83%	65%	86%	70%	68%	80%	69%	77%	84%	66%	74%	72%	77%	84%	78%	69%	76%	81%
Incidents of unauthorized internal or external distributions of PII	36%	33%	25%	57%	38%	28%	30%	28%	36%	57%	28%	26%	31%	50%	42%	28%	31%	36%	45%
Actual customer losses associated with cyber incidents	36%	33%	29%	43%	43%	33%	17%	31%	36%	54%	24%	26%	25%	50%	42%	17%	33%	42%	38%
Process to test incident response plan	29%	25%	24%	37%	30%	13%	30%	28%	36%	43%	10%	30%	34%	14%	58%	17%	29%	31%	31%
System-generated alerts related to data loss of sensitive/ confidential information	28%	28%	25%	26%	32%	20%	13%	22%	32%	46%	21%	22%	22%	23%	47%	11%	31%	22%	38%
Successful unauthorized internal or external incidents related to access	28%	28%	24%	40%	27%	15%	20%	28%	32%	46%	14%	26%	25%	41%	37%	11%	29%	29%	33%
I don't know	11%	3%	20%	3%	19%	13%	7%	22%	14%	5%	17%	7%	9%	18%	0%	22%	8%	13%	10%
None of the above	4%	6%	4%	3%	5%	13%	0%	0%	5%	3%	10%	4%	0%	0%	5%	0%	8%	2%	5%

							IN	ICIDENT R	ESPONSE	-CONTINI	JED								
			RO	LE			ASSETS	UNDER MANA	AGEMENT			GROSS REVE	NUE (IN LAS1	12 MONTHS	)	N	UMBER OF T	EAM MEMBE	RS
	ALL RESPONDENTS	CEO	ADVISER	NON- ADVISER MANAGE- MENT	SUPPORT STAFF	LESS THAN \$50M	\$50M- \$99.9M	\$100M- \$249.9M	\$250M- \$499.9M	\$500M+	LESS THAN \$250K	\$250K- \$499.9K	\$500K- \$999.9K	\$1M- \$2.49M	\$2.5M+	1	2-3	4 -7	8+
Which of the following a	re included in	your policies	related to bus	iness continu	ity and incide	nt reporting?													
Processes to mitigate the effects of a cybersecurity incident	85%	90%	82%	93%	73%	81%	88%	91%	76%	87%	84%	85%	91%	76%	88%	86%	89%	86%	79%
Responsibility for losses associated with attacks or intrusions impacting clients	59%	57%	48%	77%	58%	59%	46%	55%	59%	71%	47%	65%	61%	53%	63%	57%	54%	60%	65%
I don't know	6%	0%	12%	0%	15%	4%	4%	5%	18%	3%	0%	10%	0%	12%	13%	7%	3%	10%	6%
None of the above	5%	3%	6%	0%	8%	7%	8%	5%	6%	0%	11%	0%	9%	6%	0%	7%	3%	5%	6%
Which of the following a	re included in	your policies	related to bus	iness continu	ity and incide	nt reporting?													
Processes to mitigate the effects of a cybersecurity incident	85%	90%	82%	93%	73%	81%	88%	91%	76%	87%	84%	85%	91%	76%	88%	86%	89%	86%	79%
Responsibility for losses associated with attacks or intrusions impacting clients	59%	57%	48%	77%	58%	59%	46%	55%	59%	71%	47%	65%	61%	53%	63%	57%	54%	60%	65%
I don't know	6%	0%	12%	0%	15%	4%	4%	5%	18%	3%	0%	10%	0%	12%	13%	7%	3%	10%	6%
None of the above	5%	3%	6%	0%	8%	7%	8%	5%	6%	0%	11%	0%	9%	6%	0%	7%	3%	5%	6%
Which of the following de	o you have in p	place related	to customer lo	sses associa	ted with cybe	r incdents?													
Whether the firm had cybersecurity insurance coverage, including the types of incidents the insurance covered	63%	75%	60%	67%	50%	77%	20%	70%	50%	65%	86%	57%	63%	45%	63%	100%	76%	48%	63%
Whether any insurance claims related to cyber events were filed	47%	58%	47%	47%	44%	69%	20%	60%	25%	40%	71%	57%	63%	27%	38%	100%	65%	39%	31%
Amount of cyber-related losses recovered pursuant to the firm's cybersecurity insurance coverage	47%	50%	67%	47%	31%	69%	0%	80%	13%	45%	86%	29%	75%	36%	25%	67%	71%	35%	38%
Amount of customer losses reimbursed by the firm	39%	42%	53%	40%	25%	38%	0%	50%	25%	55%	71%	0%	63%	27%	38%	67%	35%	30%	50%
I don't know	19%	8%	27%	13%	25%	8%	40%	10%	38%	15%	0%	29%	13%	18%	25%	0%	6%	35%	13%
None of the above	10%	17%	0%	13%	13%	15%	20%	0%	13%	10%	14%	14%	0%	18%	13%	0%	12%	9%	13%
What are your plans rela	ted to docume	enting policie	s and procedu	res for:															
Business continuity plan	in case of cyl	bersecurity in	cident.																
I/We are actively working on this now	40%	33%	33%	67%	0%	33%	50%	0%	100%	67%	50%	25%	33%	0%	100%	0%	38%	20%	100%
I/We are not actively working on this, but plan to address it	60%	67%	67%	33%	100%	67%	50%	100%	0%	33%	50%	75%	67%	100%	0%	0%	63%	80%	0%
We don't plan to address this	0%	0%	0%	0%	0%	0%	0%	0%	0%	0%	0%	0%	0%	0%	0%	0%	0%	0%	0%
Process to test incident	response plar	1.																	
I/We are actively working on this now	22%	21%	15%	40%	18%	20%	26%	13%	10%	33%	17%	38%	17%	13%	71%	9%	29%	17%	26%
I/We are not actively working on this, but plan to address it	52%	63%	52%	45%	47%	52%	47%	63%	70%	44%	61%	44%	67%	60%	14%	45%	50%	57%	52%
We don't plan to address this	26%	17%	33%	15%	35%	28%	26%	25%	20%	22%	22%	19%	17%	27%	14%	45%	21%	27%	22%

							IN	ICIDENT R	ESPONSE	-CONTINU	JED								
			R	OLE			ASSETS	UNDER MAN	AGEMENT			GROSS REVE	NUE (IN LAST	12 MONTHS	)	N	UMBER OF T	EAM MEMBE	RS
	ALL RESPONDENTS	CEO	ADVISER	NON- ADVISER MANAGE- MENT	SUPPORT STAFF	LESS THAN \$50M	\$50M- \$99.9M	\$100M- \$249.9M	\$250M- \$499.9M	\$500M+	LESS THAN \$250K	\$250K- \$499.9K	\$500K- \$999.9K	\$1M- \$2.49M	\$2.5M+	1	2-3	4 –7	8+
What are your plans rela	ted to docume	enting policie	s and procedu	res for: -CON	ΓINUED														
System-generated alert	s related to dat	ta loss of sen	sitive/confide	ential informat	ion.														
I/We are actively working on this now	19%	22%	19%	21%	13%	27%	29%	6%	0%	24%	13%	33%	23%	8%	33%	17%	22%	20%	15%
I/We are not actively working on this, but plan to address it	47%	43%	46%	46%	56%	32%	50%	50%	73%	41%	40%	44%	55%	54%	22%	25%	44%	57%	45%
We don't plan to address this	34%	35%	35%	33%	31%	41%	21%	44%	27%	35%	47%	22%	23%	38%	44%	58%	33%	23%	40%
Incidents of unauthorize	d internal or ex	cternal distrik	outions of PII																
I/We are actively working on this now	30%	29%	38%	31%	21%	16%	42%	13%	30%	54%	15%	29%	32%	14%	50%	33%	19%	37%	35%
I/We are not actively working on this, but plan to address it	49%	52%	38%	54%	43%	53%	42%	56%	70%	31%	46%	65%	53%	43%	40%	22%	63%	48%	41%
We don't plan to address this	21%	19%	23%	15%	36%	32%	16%	31%	0%	15%	38%	6%	16%	43%	10%	44%	19%	15%	24%
Successful unauthorized	l internal or ex	ternal incider	nts related to	access															
I/We are actively working on this now	29%	35%	33%	21%	28%	21%	36%	25%	18%	35%	18%	18%	43%	22%	36%	17%	32%	35%	23%
I/We are not actively working on this, but plan to address it	54%	61%	41%	63%	50%	54%	50%	63%	73%	47%	53%	71%	48%	67%	36%	42%	61%	55%	50%
We don't plan to address this	17%	4%	26%	16%	22%	25%	14%	13%	9%	18%	29%	12%	10%	11%	27%	42%	7%	10%	27%
Actual customer losses	associated wit	th cyber incid	lents							,		,		,					
I/We are actively working on this now	25%	29%	25%	22%	25%	12%	39%	13%	20%	36%	0%	47%	19%	14%	30%	18%	19%	29%	30%
I/We are not actively working on this, but plan to address it	53%	48%	46%	67%	50%	53%	48%	60%	70%	50%	57%	35%	52%	86%	50%	45%	62%	54%	45%
We don't plan to address this	22%	24%	29%	11%	25%	35%	13%	27%	10%	14%	43%	18%	29%	0%	20%	36%	19%	17%	25%

									TRAINING	à									
			RC	DLE			ASSETS	UNDER MANA	GEMENT			GROSS REVE	NUE (IN LAST	12 MONTHS		N	UMBER OF TI	ЕАМ МЕМВЕ	RS
	ALL RESPONDENTS	CEO	ADVISER	NON- ADVISER MANAGE- MENT	SUPPORT STAFF	LESS THAN \$50M	\$50M- \$99.9M	\$100M- \$249.9M	\$250M- \$499.9M	\$500M+	LESS THAN \$250K	\$250K- \$499.9K	\$500K- \$999.9K	\$1M- \$2.49M	\$2.5M+	1	2-3	4 –7	8+
Do you provide employee	or vendor tra	ining regardir	ng information	and security	risks?								-						
Yes	51%	54%	49%	63%	46%	39%	49%	53%	58%	60%	39%	54%	46%	56%	66%	0%	42%	52%	60%
No	33%	40%	31%	30%	29%	50%	41%	27%	30%	20%	48%	41%	42%	26%	26%	0%	47%	27%	24%
l don't know	16%	6%	20%	7%	25%	11%	10%	20%	12%	20%	14%	5%	12%	18%	8%	0%	10%	21%	16%
What are your plans rela	ted to docum	enting policie	s and procedu	res for emplo	yee training?	if not in place	now)			,					,				0
I/We are actively working on this now	20%	14%	16%	32%	24%	11%	30%	23%	16%	25%	2%	16%	26%	32%	12%	0%	21%	13%	26%
I/We are not actively working on this, but plan to address it	50%	56%	51%	52%	39%	53%	40%	54%	60%	46%	60%	49%	45%	52%	59%	0%	44%	58%	56%
We don't plan to address this	30%	30%	33%	16%	37%	36%	30%	23%	24%	29%	38%	36%	28%	16%	29%	0%	35%	29%	19%
When was the bulk of th	at work comp	leted?																	,,
Within last 6 months	26%	32%	22%	25%	28%	31%	33%	21%	13%	26%	27%	38%	31%	6%	35%	0%	34%	23%	21%
6 months-1 year	47%	42%	46%	56%	40%	35%	43%	46%	56%	57%	13%	42%	41%	75%	47%	0%	32%	50%	60%
1–2 years	15%	16%	14%	14%	20%	15%	14%	14%	19%	14%	20%	19%	14%	13%	12%	0%	16%	20%	9%
3 years+	10%	10%	19%	3%	8%	19%	10%	14%	6%	3%	40%	0%	14%	6%	6%	0%	18%	7%	5%
I don't know	2%	0%	0%	3%	4%	0%	0%	4%	6%	0%	0%	0%	0%	0%	0%	0%	0%	0%	5%
Which of the following d	o you have for	mally docume	ented today?															-	
Training provided to your team regarding information security and risks	79%	83%	80%	85%	69%	76%	81%	77%	65%	95%	78%	81%	85%	73%	89%	0%	83%	74%	82%
Training provided to third-party vendors or business partners related to information security	13%	14%	13%	13%	11%	12%	8%	9%	13%	14%	17%	10%	12%	0%	26%	0%	10%	18%	10%
I don't know	12%	8%	11%	8%	23%	6%	19%	14%	17%	5%	0%	10%	15%	18%	5%	0%	8%	18%	10%
None of the above	6%	6%	9%	3%	6%	15%	0%	6%	13%	0%	17%	6%	0%	9%	5%	0%	8%	5%	6%
What are your plans rela	ted to docum	enting policie	s and procedu	res for :															
Training provided to you	team regardi	ng informatio	n security and	l risks.															
I/We are actively working on this now	21%	33%	50%	0%	0%	17%	0%	67%	0%	0%	25%	0%	0%	50%	0%	0%	20%	40%	0%
I/We are not actively working on this, but plan to address it	64%	33%	25%	100%	100%	50%	0%	33%	100%	0%	50%	67%	0%	50%	100%	0%	40%	60%	100%
We don't plan to address this	14%	33%	25%	0%	0%	33%	0%	0%	0%	0%	25%	33%	0%	0%	0%	0%	40%	0%	0%
Training provided to third	d-party vendor	s or business	partners rela	ted to informa	tion security.			-											
I/We are actively working on this now	10%	0%	20%	9%	9%	7%	5%	19%	0%	13%	7%	8%	16%	6%	0%	0%	7%	11%	12%
I/We are not actively working on this, but plan to address it	36%	43%	26%	34%	39%	33%	21%	41%	44%	37%	47%	24%	32%	44%	15%	0%	30%	46%	32%
We don't plan to address this	55%	57%	54%	56%	52%	59%	74%	41%	56%	50%	47%	68%	52%	50%	85%	0%	63%	43%	56%







## Contact

If you are a member of the media and are interested in interviewing an FPA leader about this report, or need assistance securing additional research, please contact:

## **FPA**

BEN LEWIS

FPA Director of Public Relations
303-867-7190

BI ewis@OneFPA org

FPA, Absolute Engagement, and TD Ameritrade, Inc. are separate, unaffiliated companies and are not responsible for each other's products and services.

TD Ameritrade Institutional, Division of TD Ameritrade, Inc., member FINRA/SIPC. TD Ameritrade is a trademark jointly owned by TD Ameritrade IP Company, Inc. and The Toronto-Dominion Bank. © 2016 TD Ameritrade IP Company, Inc.